

## Vinyl Chemicals (India) Ltd.

#### **BOARD OF DIRECTORS**

Shri M.B. Parekh - Chairman & Managing Director

Shri N.K. Parekh

Shri A. B. Parekh

Shri R.M. Gandhi

Smt. Y.J. Mogrelia

Shri A.D. Mavinkurve

#### PRESIDENT & SECRETARY

Shri P.C. Patel

#### **AUDITORS**

Khanna & Panchmia

#### **SOLICITORS**

Wadia Ghandy & Co.

#### **REGISTERED OFFICE**

Regent Chambers, 7th Floor Jamnalal Bajaj Marg 208 Nariman Point Mumbai 400 021

#### **CORPORATE OFFICE**

Ramkrishna Mandir Road Off Mathuradas Vasanji Road Andheri (East) Mumbai 400 059

#### **BANKERS**

Indian Overseas Bank Corporation Bank ICICI Bank

#### **REGISTRAR AND TRANSFER AGENTS**

TSR Darashaw Consultants Pvt. Ltd. C-101, 1st Floor, 247 Park L.B.S. Marg, Vikhroli (West) Mumbai 400 083

#### CONTENTS

Directors' Report	1-6
Annexures to the Directors' Report	7-16
Management Discussion and Analysis Report	17
Independent Auditors' Report	18-23
Balance Sheet	24
Statement of Profit and Loss	25
Statement of Changes in Equity	26
Cash Flow Statement	27-28
Notes to the Financial Statements	29-50
Corporate Governance Report	51-56
Annexure to Corporate Governance Report	57
Independent Auditors' Certificate on	
Corporate Governance	58
Certificate of Non-Disqualification of Directors	59
Information for Shareholders	60-63

#### **DIRECTORS' REPORT**

Your Directors present the Thirty Fifth Annual Report and the Audited Financial Statements for the year ended 31st March, 2021.

#### **Financial Results:**

(₹ in Lacs)

Particulars	Current Year	Previous Year
Profit before Interest, Depreciation and Tax	1529	1004
Less: Interest & other finance costs	5	5
Depreciation	*	*
Profit before Taxation	1524	999
Less: Provision for Current Taxation	385	255
(Add)/Less: Provision for Deferred Tax	4	(2)
Profit for the year	1135	746
(Add)/Less: Other Comprehensive Income	1	(4)
Total Comprehensive Income	1134	742
Add: Profit Brought Forward from Previous Year	4704	4492
Opening balance of Retained Earnings	5838	5234
Appropriations:		
Dividend on Equity Shares	#440	@440
Tax on Dividend	_	@90
Transfer to General Reserve	\$	\$
Total	440	530
Closing balance of Retained Earnings	5398	4704

- \* less than ₹ 1 lac
- # relates to Dividend for F.Y. 2019-2020
- @ relates to Dividend for F.Y. 2018-2019
- \$ It is proposed not to transfer any amount to the General Reserve

#### Dividend:

Out of Current Year's profit, the Directors recommend payment of dividend of ₹ 3.75 per equity share of ₹ 1 each (previous year ₹ 2.40 per equity share) amounting to ₹ 6,87,64,166 (previous year ₹ 4,40,09,066) on 1,83,37,111 equity shares of ₹ 1 each). The dividend shall be subject to deduction of income tax at source.

#### Performance:

- a. The company's current business is in Chemicals which is trading mainly in Vinyl Acetate Monomer.
- b. During the year, the sales turnover from Trading activity was ₹ 39,534 lacs.
- c. During the year, the Company earned Net Profit of ₹ 1,135 lacs as against ₹ 746 lacs in the previous year.

#### Outlook:

The lockdown like restrictions which were imposed by several State Governments since mid-April 2021 due to resurgence of Covid-19 pandemic in the country has severely impacted the normal operations of the Company. Performance of the Company during the current year will depend on the pandemic situation, the prevailing market conditions and fluctuations in exchange rates.

#### Directors:

In accordance with the Articles of Association of the Company, Shri A.B. Parekh, a Director of the Company, retires by rotation and being eligible, offers himself for re-appointment.

The current term of Shri M.B. Parekh as Managing Director is valid till 31<sup>st</sup> March, 2022. It is proposed to re-appoint him as Managing Director for a further period of 5 years from 1<sup>st</sup> April, 2022, subject to approval of Members at the ensuing Annual General Meeting.

The Company has received declarations from Shri R.M. Gandhi, Smt. Y.J. Mogrelia and Shri A.D. Mavinkurve, Independent Directors, that they meet with the criteria of independence as prescribed under Section 149(6) of the Companies Act, 2013 and Regulation 16(1)(b) of the SEBI (Listing Obligations and Disclosure Requirements) Regulations, 2015 (Listing Regulations) and that they have registered their names in the Independent Directors' Databank.

#### **Copy of Annual Return:**

The Annual Return of the Company as on 31<sup>st</sup> March, 2021 is available on the website of the Company www.vinylchemicals.com.

#### **Number of Board Meetings:**

During the year, the Board of Directors met 4 times. The details of the Board Meetings are given in the Corporate Governance Report section of this Annual Report.

#### Particulars of Loans, Guarantees or Investments:

Particulars of Loans, Guarantees or Investments under Section 186 of the Companies Act, 2013 are given in the Notes forming part of the Financial Statements for the year ended 31st March, 2021.

#### **Related Party Transactions:**

All related party transactions that were entered into during the financial year were on an arm's length basis and in the ordinary course of business and were placed before the Audit Committee for approval.

Particulars of arrangements with related parties as referred to in Section 188(1) of the Companies Act, 2013 for the Financial Year 2020-2021 are given in prescribed Form AOC - 2 which is annexed as Annexure 1.

Disclosure of related party transactions with the promoter(s)/promoter group which individually hold 10% or more shareholding of the Company as per Indian Accounting Standards, are set out in Note No. 32 of the Financial Statements of the Company.

The policy on related party transactions as recommended by the Audit Committee and as approved by the Board is uploaded on the Company's website www.vinylchemicals.com.

#### **Risk Management:**

The Company has a structured Risk Management Plan. The Risk Management process is designed to safeguard the organization from various risks through adequate and timely actions.

#### **Corporate Social Responsibility Report and Policy:**

The Annual Report on CSR activities as required under Section 135 of the Companies Act, 2013 read with the Companies (Corporate Social Responsibility Policy) Rules, 2014, as amended, is annexed as Annexure 2.

The CSR Policy of the Company can be accessed on its website www.vinylchemicals.com.

#### **Remuneration Policy:**

The Remuneration Policy of the Company is available on its website www.vinylchemicals.com and is annexed as Annexure 3. There has been no change in the policy since the last financial year. The remuneration paid to the Directors are as per the terms laid out in the Remuneration Policy of the Company.

## Vinyl Chemicals (India) Ltd.

#### Committees of the Board:

The following statutory Committees constituted by the Board function according to their respective roles and defined scope:

- a. Audit Committee
- b. Nomination and Remuneration Committee
- c. Corporate Social Responsibility Committee
- d. Stakeholders Relationship Committee

Details of composition, terms of reference and number of meetings held during the year of the above Committees are given in the Corporate Governance Report section of this Annual Report.

All recommendations made by the Audit Committee have been accepted by the Board.

#### **Statutory Auditors:**

There are no qualifications, reservations, adverse remarks or disclaimers made in the Auditors' Report on the Financial Statements of the Company for the Financial Year ended 31st March, 2021.

During the year under review, the Auditors have not reported any matter under Section 143(12) of the Companies Act, 2013.

At the 33<sup>rd</sup> Annual General Meeting of the Company, the Members have appointed M/s Khanna & Panchmia, Chartered Accountants, Mumbai as the Statutory Auditors for a second term of five consecutive years upto the conclusion of the 38<sup>th</sup> Annual General Meeting. The Auditors have confirmed that they are not disqualified from continuing as Auditors of the Company.

#### **Subsidiaries, Associates and Joint Ventures:**

The Company has no Subsidiaries, Associates and Joint Venture Companies.

#### Vigil Mechanism/Whistle Blower Policy:

The Company has established a Vigil Mechanism and adopted a Whistle Blower Policy for Directors and employees. The details of the policy are posted on the Company's website www.vinylchemicals.com.

#### **Secretarial Audit Report:**

Pursuant to Section 204 of the Companies Act, 2013, the Secretarial Audit Report for the year ended 31<sup>st</sup> March, 2021 given by M/s. M.M. Sheth & Co., Practicing Company Secretaries, is annexed as Annexure 4. The report is unqualified.

#### **Deposits:**

The Company has not accepted any deposit covered under Chapter V of the Companies Act, 2013 during the year.

#### **Internal Financial Controls:**

Adequate internal financial control system and checks are in place commensurate with the size of the Company and nature of its business.

#### **Directors' Responsibility Statement:**

As required under the provisions of Section 134 of the Companies Act, 2013, your Directors state that:

- in the preparation of the annual accounts, the applicable accounting standards have been followed alongwith proper explanations relating to material departures, if any;
- the Directors have selected such accounting policies and applied them consistently and made judgments and estimates that are reasonable and prudent so as to give a true and fair view of the state of affairs of the Company as at 31st March, 2021 and of the profits of the Company for the year ended on that date;

- the Directors have taken proper and sufficient care for the maintenance of adequate accounting records in accordance with the provisions of the Companies Act, 2013 for safeguarding the assets of the Company and for preventing and detecting fraud and other irregularities;
- the Directors have prepared the annual accounts on a going concern basis;
- the Directors have laid down internal financial controls to be followed by the Company and that such internal financial controls are adequate and are operating effectively and
- the Directors have devised proper systems to ensure compliance with the provisions of all applicable laws and such systems are adequate and operating effectively.

#### **Corporate Governance:**

Report on Corporate Governance in accordance with Regulation 34 read with Schedule V of the Listing Regulations alongwith a certificate from the Statutory Auditors of the Company is given separately in this Annual Report. The requisite certificate from M/s M.M. Sheth & Co., Practising Company Secretaries, is attached to the Report on Corporate Governance.

#### **Management Discussion and Analysis Report:**

Management Discussion and Analysis Report for the year under review as stipulated under the Listing Regulations is given in a separate section of this Annual Report.

#### Disclosure under Companies (Appointment & Remuneration of Managerial Personnel) Rules, 2014:

The information pursuant to Section 197 of the Companies Act, 2013 read with Rules 5(1), 5(2) and 5(3) of the Companies (Appointment and Remuneration of Managerial Personnel) Rules, 2014 in respect of Directors, Key Managerial Personnel and employees of the Company are annexed as Annexure 5.

#### Conservation of Energy, Technology Absorption and Foreign Exchange Earnings and Outgo:

The particulars under Section 134 of the Companies Act, 2013 read with the Companies (Accounts) Rules, 2014, to the extent applicable to the Company, are given in the prescribed format which is annexed as Annexure 6.

#### Annual Evaluation by the Board:

The Board of Directors of the Company have carried out evaluation of its own performance, its Committees and individual Directors. The result of the evaluation is satisfactory, adequate and meets with the requirements of the Company.

#### **Familiarisation Programme:**

The Company has put in place a familiarisation programme for all its Directors, including Independent Directors and the same is available on the its website www.vinylchemicals.com.

#### General:

- a) The Company has not issued Sweat Equity shares and Equity shares with Differential Rights during the Financial Year 2020-2021.
- b) The Company does not have Employees Stock Option Scheme.
- c) No Significant and Material Orders were passed by the Regulators against the Company during the Financial Year 2020-2021.
- d) The Company has complied with provisions relating to the constitution of Internal Complaints Committee under the Sexual Harassment of Women at Work Place (Prevention, Prohibition and Redressal) Act, 2013 and no complaints were received by the Company during the Financial Year 2020-2021 under the said Act.
- e) Apart from the impact of lockdown like restrictions, which were imposed by several State Governments due to outbreak of Covid-19 pandemic, which is dealt with elsewhere in this Report, there have been no material changes and commitments affecting the financial position of the Company after the end of financial year till the date of this Report.



# Vinyl Chemicals (India) Ltd.

- The Company has complied with the Secretarial Standards issued by Institute of Company Secretaries f) of India on Meetings of Board of Directors and General Meetings.
- The Central Government has not specified maintenance of cost records under Section 148(1) of the Companies Act, 2013 for the Company.

#### Appreciation:

The Directors wish to place on record their appreciation of the contribution made by the employees at all levels to the working of the Company. The Directors also wish to place on record their appreciation for the shareholders, dealers, customers and banks for their continued support.

FOR AND ON BEHALF OF THE BOARD

Place: Mumbai M.B. PAREKH

Date: 10th May, 2021 CHAIRMAN & MANAGING DIRECTOR

#### **ANNEXURE 1**

#### FORM AOC - 2

[Pursuant to clause (h) of sub-section (3) of section 134 of the Act and Rule 8(2) of the Companies (Accounts) Rules, 2014]

Form for disclosure of particulars of contracts/arrangements entered into by the company with related parties referred to in sub-section (1) of section 188 of the Act including certain arm's length transaction under third proviso thereto.

1. Details of material contracts or arrangements or transactions not at arm's length basis:

All contracts/arrangements/transactions entered into during the year ended 31st March, 2021 were at arm's length basis.

- 2. Details of material contracts or arrangements or transactions at arm's length basis:
  - a. Name (s) of the related party and nature of relationship:
    - i. Pidilite Industries Ltd. (Promoter Company)
    - ii. Pidilite Lanka Pvt. Ltd. (Subsidiary of the Promoter Company)
    - iii. Pidilite Speciality Chemicals Bangladesh Pvt. Ltd. (Subsidiary of the Promoter Company)
  - b. Nature of contracts/arrangements/transactions:

Sale and supply of goods, products & materials viz. Chemicals

c. Duration of the contracts/arrangements/transactions:

On ongoing basis

d. Salient terms of the contracts or arrangements or transactions including the value, if any:

Sale of Chemicals viz. VAM on commercial terms as per prevailing market price as applicable to bulk industrial consumers with firm commitment for off-take of materials from time to time.

For the Financial Year 2020-2021, the values of goods sold are as follows:

i. Pidilite Industries Ltd. - ₹3,48,46,53,841

ii. Pidilite Lanka Private Ltd. - ₹ 40,79,577

iii. Pidilite Speciality Chemicals Bangladesh Pvt. Ltd. - ₹2,10,24,143

e. Date(s) of approval by the Board, if any:

Not Applicable

f. Amount paid as advances, if any:

Not Applicable

FOR AND ON BEHALF OF THE BOARD OF DIRECTORS

Place : Mumbai M.B. PAREKH

Date : 10th May, 2021 CHAIRMAN & MANAGING DIRECTOR



**ANNEXURE 2** 

#### ANNUAL REPORT ON CORPORATE SOCIAL RESPONSIBILITY (CSR) ACTIVITIES

1. Brief outline on CSR Policy of the Company:

The key focus areas of the Company's CSR Policy are to support various bodies in carrying CSR activities in the areas of rural development, education, health care, general semantics etc.

2. Composition of CSR Committee:

Sr. No.	Name of Director	Designation/Nature of Directorship	Number of meetings of CSR Committee held during the year	
1	Shri N. K. Parekh	Non-Executive Director	2	2
2	Shri M.B. Parekh	Chairman & Managing Director	2	2
3	Shri R.M. Gandhi	Independent Director	2	2
4	Smt. Y.J. Mogrelia	Independent Director	2	2

3. Web-link where Composition of CSR committee, CSR Policy and CSR projects approved by the Board are disclosed on the website of the Company:

http://www.vinylchemicals.com/policies.php

4. Details of Impact assessment of CSR projects carried out in pursuance of sub-rule (3) of rule 8 of the Companies (CSR Policy) Rules, 2014, if applicable:

Not Applicable

5. Details of the amount available for set off in pursuance of sub-rule (3) of rule 7 of the Companies (CSR Policy) Rules, 2014 and amount required for set off for the financial year, if any:

Nil

6. Average net profit of the Company as per section 135(5):

₹ 1,139.08 lacs

7. (a) Two percent of average net profit of the company as per section 135(5):

₹ 22.78 lacs

(b) Surplus arising out of the CSR projects or programmes or activities of the previous financial years:

Nil

(c) Amount required to be set off for the financial year, if any:

Nil

(d) Total CSR obligation for the financial year (7a+7b+7c):

₹ 22.78 lacs

#### 8. (a) CSR amount spent or unspent for the financial year:

<b>Total Amount</b>	Amount Unspent (₹)				
spent for the	Total Amount to	ransferred	Amount transferred to any fund		
Financial	to Unspent CSR Account		specified under Schedule VII as per second		
Year 2020-21	as per Sectio	tion 135(6) proviso to Section 135(5)		35(5)	
(₹ in Lacs)	Amount (₹) Date of		Name of the	Amount (₹)	Date of
	transfer		Fund		transfer
25.00	_	_	_	_	_

#### (b) Details of CSR amount spent against Ongoing projects for the financial year:

1	2	3	4		5	6	7	8	9	10		11	
Sr. No	Name of the Project	Items from the list of activities in Schedule VII of the	Local area (Yes/ No)		Location of Project I (		Amount allocated for the project (₹ in lacs)  Amount spent in current Financial Year (₹ in		Amount transferred to Unspent CSR Account for	Mode of implementation Direct (Yes/No)	Implement	ode of ation through ating agency	
		Act		State	District			project per					
										135(6)		Name	CSR Regn. No.
1	a. Agriculture & Horticulture	iv, x	No	Gujarat	Bhavnagar	3	*	25.00	_	No	Trivenikalyan	CSR00000487	
	b. Women Self Help Group	iii, x	No	Gujarat	Bhavnagar	3	*		20.00			Foundation	C3N00000487
	TOTAL						*	25.00	_				

<sup>\*</sup> The Company has made a contribution of ₹ 25.00 lacs to Trivenikalyan Foundation, a registered public trust (the Implementing Agency) for CSR purposes. The projects are being implemented by the Implementing Agency jointly with other companies.

(c) Details of CSR amount spent against other than Ongoing projects for the financial year:

Nil

(d) Amount spent in Administrative Overheads:

Nil

(e) Amount spent on Impact Assessment, if applicable:

Not Applicable

(f) Total amount spent for the Financial Year (8b+8c+8d+8e):

₹ 25.00 lacs

#### (g) Excess amount for set off, if any:

Sr. No	Particulars	Amount (₹ in lacs)
i.	2% of average net profits of the Company as per section 135(5)	22.78
ii.	Total amount spent for the Financial Year	25.00
iii.	Excess amount spent for the Financial Year [(ii)-(i)]	2.22
iv.	Surplus arising out of the CSR projects or programmes or activities of the previous financial years, if any	_
V.	Amount available for set off in succeeding financial years [(iii)-(iv)]	2.22

## Vinul Chamicala (India) Ltd

_	- v	invi (Themicals (India) I td
		inyl Chemicals (India) Ltd. ————————————————————————————————————
9	(a)	Details of Unspent CSR amount for the preceding three financial years:
		Nil
	(b)	Details of CSR amount spent in the financial year for Ongoing projects of the preceding financial year(s):
		Nil
10.		case of creation or acquisition of capital asset, furnish the details relating to the asset so ated or acquired through CSR spent in the financial year:
	Nil	
11.		ecify the reason(s), if the company has failed to spend two per cent of the average net profit per section 135(5):
	Not	Applicable
	(CH	M.B. PAREKH N.K. PAREKH  HAIRMAN & MANAGING DIRECTOR) (CHAIRMAN OF THE CSR COMMITTEE)

#### **ANENEXURE 3**

#### REMUNERATION POLICY

- 1. The Company while deciding the remuneration package of the Directors and senior management members takes into consideration the nature of responsibility of the position, employment scenario and remuneration package of the managerial talent of other comparable companies.
- 2. The fixed component of the remuneration package includes perquisites and allowances.

#### 3. Remuneration Policy for Managing Director/Executive Director(s) (if any):

- a) The remuneration paid to the Managing Director/Executive Director(s) of the Company is approved by the Board of Directors on the recommendations of the Nomination & Remuneration Committee.
- b) Remuneration of the Managing Director consists of commission based on the net profits of the Company for each financial year. The commission amount is linked to the net profit of the Company for each financial year computed as per the Companies Act, 2013.
- c) Remuneration of Executive Directors: None at present. However, if appointed in future, the remuneration shall consist of a fixed component and/or commission based on the net profits of the Company for each financial year computed as per the Companies Act, 2013.

#### 4. Remuneration Policy for Non-Executive Directors:

Non-Executive Directors on the Company's Board of Directors add substantial value to the Company through their contribution to the Management of the Company. In addition they also play an appropriate control role. For best utilization of the expertise of the Non-Executive Directors, the Company has constituted certain Committees of the Board.

The following remuneration is payable to Non-Executive Directors:

S. No.	Particulars	Remuneration
1.	Commission	Based on the Company's performance and at a rate not exceeding 1% p.a. of the net profits of the Company which shall be distributed uniformly among all the Non-Executive Directors of the Company
2.	Sitting Fees for attending Board Meetings and Committee Meetings	As approved by the Board of Directors from time to time within the overall limits as prescribed by the Companies Act, 2013

#### 5. Remuneration Policy for Senior Managers:

- a) Annual increase in the fixed remuneration is based on defined criteria and subject to review by the HR Department & Managing Director and subject to the approval by the Nomination & Remuneration Committee, wherever required.
- b) One of the components of the remuneration package may be variable pay linked to defined performance parameters.
- c) Variable pay, if any, may be based on internally developed detailed performance related matrix which is verified by the Accounts and HR Departments.

**ANNEXURE 4** 

#### SECRETARIAL AUDIT REPORT FOR THE FINANCIAL YEAR ENDED 31st MARCH, 2021

[Pursuant to Section 204(1) of the Companies Act, 2013 and Rule No.9 of the Companies (Appointment and Remuneration of Managerial Personnel) Rules, 2014]

To,

The Members, Vinyl Chemicals (India) Limited,

Regent Chambers, 7<sup>th</sup> Floor, 208, Nariman Point, Mumbai-400021

I have conducted the secretarial audit of the compliance of applicable statutory provisions and the adherence to good corporate practices by **Vinyl Chemicals (India) Limited** (hereinafter called the Company). Secretarial Audit was conducted in a manner that provided me a reasonable basis for evaluating the corporate conducts/statutory compliances and expressing my opinion thereon.

We have conducted online verification of records, as facilitated by the Company, due to Covid-19 pandemic and subsequent lockdown situation for the purpose of issuing this Report.

Based on my verification of the Company's books, papers, minute books, forms and returns filed and other records maintained by the Company and also the information provided by the Company, its officers, agents and authorised representatives during the conduct of secretarial audit and considering practical difficulties caused by restrictions imposed by the State Government due to Covid-19 pandemic, I hereby report that in my opinion, the Company has during the audit period covering the financial year ended on 31st March, 2021 (Audit Period) complied with the statutory provisions listed hereunder and also that the Company has proper Board-processes and compliance-mechanism in place to the extent, in the manner and subject to the reporting made hereinafter:

I have examined the books, papers, minute books, forms and returns filed and other records maintained by the Company for the financial year ended on 31st March, 2021 according to the provisions of:

- (i) The Companies Act, 2013 (the Act) and the rules made thereunder:
- (ii) The Securities Contracts (Regulation) Act, 1956 ('SCRA') and the rules made thereunder;
- (iii) The Depositories Act, 1996 and the Regulations and Bye-laws framed thereunder;
- (iv) Foreign Exchange Management Act, 1999 and the rules and regulations made thereunder to the extent of Foreign Direct Investment, Overseas Direct Investment and External Commercial Borrowings (Not applicable to the Company during the Audit Period);
- (v) The following Regulations and Guidelines prescribed under the Securities and Exchange Board of India Act, 1992 ('SEBI Act'):-
  - (a) The Securities and Exchange Board of India (Substantial Acquisition of Shares and Takeovers) Regulations, 2011;
  - (b) The Securities and Exchange Board of India (Prohibition of Insider Trading) Regulations, 2015;
  - (c) The Securities and Exchange Board of India (Issue of Capital and Disclosure Requirements) Regulations, 2018 (Not applicable to the Company during the Audit Period);
  - (d) The Securities and Exchange Board of India (Share Based Employee Benefits) Regulations, 2014 (Not applicable to the Company during the Audit Period);
  - (e) The Securities and Exchange Board of India (Issue and Listing of Debt Securities) Regulations, 2008 (Not applicable to the Company during the Audit Period):
  - (f) The Securities and Exchange Board of India (Registrars to an Issue and Share Transfer Agents) Regulations, 1993 regarding the Companies Act and dealing with client;

- (g) The Securities and Exchange Board of India (Delisting of Equity Shares) Regulations, 2009 (Not applicable to the Company during the Audit Period):
- (h) The Securities and Exchange Board of India (Buyback of Securities) Regulations, 2018 (Not applicable to the Company during the Audit Period):
- (i) The Securities and Exchange Board of India (Listing Obligations and Disclosure Requirements) Regulations, 2015
- (vi) There are no specific laws applicable to the Company, as confirmed by the Company.

I have also examined compliance with the applicable clauses of the following:

- Secretarial Standards (SS.1) relating to meetings of Board of Directors & SS.2 relating to General Meetings) issued by the Institute of Company Secretaries of India.
- (ii) The Listing Agreements entered into by the Company with the Stock Exchanges.

During the period under review, the Company has complied with the provisions of the Act, Rules, Regulations, Guidelines, Standards, etc. mentioned above.

#### I further report that

The Board of Directors of the Company is duly constituted with proper balance of Executive Directors, Non-Executive Directors and Independent Directors. Changes in the composition of the Board of Directors that took place during the period under review were carried out in compliance with the provisions of the Act.

Adequate notice is given to all directors to schedule the Board Meetings, agenda and detailed notes on agenda were sent at least seven days in advance, and a system exists for seeking and obtaining further information and clarifications on the agenda items before the meeting and for meaningful participation at the meeting.

All decisions at board meetings and Committee meetings were carried out unanimously as recorded in the minutes of meetings of the Board of Directors or Committee of the Board, as the case may be.

I further report that there are adequate systems and processes in the Company commensurate with the size and operations of the company to monitor and ensure compliance with applicable laws, rules, regulations and guidelines.

I further report that during the audit period the Company has following specific events/actions having a major bearing on the company's affairs in pursuance of the above referred laws, rules, regulations, quidelines, standards, etc:

Special Resolution passed by the Members at the 34th AGM held on 16th September, 2020 for re-appointment of Shri N. K. Parekh as Non-Executive Director as required under regulation 17(1A) of SEBI (LODR) Regulations, 2015.

> FOR M. M. SHETH & CO. (Company Secretaries)

M. M. SHETH (Prop.) FCS No. 1455, CP No. 729

PR No.: 1000/2020

UDIN: F001455C000269349

Place: Mumbai

Date: 10th May, 2021

This report is to be read with our letter of even date which is annexed as Annexure-A and forms an integral part of this report.



Annexure-A

The Members. Vinyl Chemicals (India) Limited, Regent Chambers, 7th Floor, 208, Nariman Point, Mumbai-400021

Our report of even date is to be read along with this letter.

- 1) Maintenance of secretarial record is the responsibility of the management of the Company. Our responsibility is to express an opinion on these secretarial records based on our audit.
- 2) We have followed the audit practices and processes as were appropriate to obtain reasonable assurance about the correctness of the contents of the Secretarial records. The verification was done on test basis to ensure that correct facts are reflected in secretarial records. We believe that the processes and practices, we followed provide a reasonable basis for our opinion.
- 3) We have not verified the correctness and appropriateness of financial records and Books of Accounts of the Company.
- 4) Wherever required, we have obtained the Management representation about the compliance of laws, rules and regulations and happening of events, etc.
- 5) The compliance of the provisions of Corporate and other applicable laws, rules, regulations, standards is the responsibility of management. Our examination was limited to the verification of procedures on test basis.
- 6) The Secretarial audit report is neither an assurance as to the future viability of the Company nor of the efficacy or effectiveness with which the management has conducted the affairs of the Company.

FOR M. M. SHETH & CO. (Company Secretaries)

M. M. SHETH (Prop.) FCS No. 1455, CP No. 729

PR No.: 1000/2020

UDIN: F001455C000269349

Place: Mumbai

Date: 10th May, 2021

#### **ANENEXURE 5**

- I. DISCLOSURE U/S 197(12) AND RULE 5(1) OF THE COMPANIES (APPOINTMENT AND REMUNERATION OF MANAGERIAL PERSONNEL) RULES, 2014
- 1. Ratio of remuneration of each Director to the median remuneration of the employees of the company for the financial year ended 31st March, 2021:

Sr. No.	Name of Director	Total Remuneration (₹ in lacs)	Ratio of Remuneration of Director to the Median Remuneration
1	Shri M.B. Parekh	79.00	5.6:1
2	Shri N.K. Parekh	3.99	0.3:1
3	Shri R.M. Gandhi	4.38	0.3:1
4	Smt. Y.J. Mogrelia	4.20	0.3:1
5	Shri A.D. Mavinkurve	4.04	0.3:1
6	Shri A.B. Parekh	3.60	0.3:1

2. The Percentage increase in remuneration of each Director and Key Managerial Personnel in the Financial Year 2020-2021:

Sr. No.	Name of Director/KMP	Remuneratio	Increase/	
		2020-2021	2019-2020	(Decrease) (%)
1	Shri M.B. Parekh	79.00	33.00	139.39
2	Shri N.K. Parekh	3.99	2.55	56.47
3	Shri R.M. Gandhi	4.38	2.51	74.50
4	Smt Y.J. Mogrelia	4.20	2.79	50.54
5	Shri A.D. Mavinkurve	4.04	2.94	37.24
6	Shri A.B. Parekh	3.60	-	_
7	Shri Mahendra Gayatonde (CFO)	31.33	27.13	10.40

3. Percentage increase in the median remuneration of employees in the Financial Year 2020-2021:

Particulars	Median Remuneration		Increase (%)
	(₹ in lacs)		
	2020-2021	2019-2020	
Median remuneration of all employees (per annum)	14.16	12.14	13.80

- 4. The number of permanent employees on the rolls of the company as on 31st March, 2021 were 13.
- 5. Comparison of average percentage increase in the salary of employees other than the Key Managerial Personnel (KMP) and the percentage increase in the KMP remuneration:

Particulars	Amount (	₹ in lacs)	Increase/
	2020-2021	2019-2020	Decrease (%)
Average salary of all employees (other than KMP)	20.48	19.35	5.82
KMP remuneration	31.33	27.13	10.40

#### 6. Affirmation:

It is affirmed that the remuneration paid to the Directors, Key Managerial Personnel and Senior Management is as per the remuneration policy of the Company.

II. DISCLOSURE UNDER RULES 5(2) & 5(3) OF THE COMPANIES (APPOINTMENT AND REMUNERATION OF MANAGERIAL PERSONNEL) RULES, 2014

There were no employees who were in receipt of remuneration at a rate not less than ₹ 102 lacs per annum or ₹ 8.50 lacs per month (if employed for part of the year).



**ANNEXURE 6** 

#### CONSERVATION OF ENERGY, TECHNOLOGY ABSORPTION AND FOREIGN **EXCHANGE EARNINGS AND OUTGO**

During the Financial Year 2020-2021, the Company did not have any manufacturing activity. The Company's current business activity is trading in Chemicals. Hence, information as applicable to trading activity is only given.

A. Conservation of Energy Not Applicable

**B.** Technology Absorption Not Applicable

C. Foreign Exchange Earnings & Outgo:

Total Foreign Exchange earned and used:

(₹in Lacs)

Sr. No.	Particulars	Financial Year 2020-2021	Financial Year 2019-2020
1.	Foreign Exchange earned	1,132.16	1,244.30
2.	Foreign Exchange used	39,210.03	32,419.45

#### MANAGEMENT DISCUSSION AND ANALYSIS REPORT

The Company's current business activity is trading in Chemicals.

#### **Industry Structure and Developments:**

Large number of companies are active in trading of chemicals. About 10-12 importers are regularly importing Vinyl Acetate Monomer for trading into India.

#### Opportunities, Threats, Outlook, Risks and Concerns:

The Company is currently engaged mainly in trading of Vinyl Acetate Monomer. The Company has so far not deemed it appropriate to add other chemicals to its trading activity.

The price and demand of various chemicals undergo fluctuations. Similarly, there are fluctuations in foreign currency rates. Hence, there is an inherent risk in trading activities.

#### Impact of Covid-19 Pandemic:

The nationwide lockdown which was imposed due to outbreak of Covid-19 pandemic last year had severely impacted the Company's trading operations during the first quarter of the Financial Year 2020-2021. As per Company's expectations, the market demand improved in the remaining quarters and the Company was able to achieve a modest growth in turnover during the previous year.

However, due to resurgence of the pandemic in the country and subsequent lockdown like restrictions imposed by several State Governments since mid-April 2021, the normal operations of the Company were severely impacted. Performance of the Company during the current year will depend on the pandemic situation as well as the prevailing market conditions.

#### **Segment-wise Performance:**

The Company's current business activity has only one primary reportable segment, namely trading in chemicals.

#### Internal Control Systems and their Adequacy:

The Company has adequate internal control procedures commensurate with the size and nature of its business. The internal control systems provide for policies, guidelines, authorisations and approval procedures.

The Audit Committee of the Board of Directors periodically reviews the internal audit reports, significant risk area assessment and adequacy of internal controls for ensuring checks and balances. The Company has appointed Internal Auditors who regularly check the adequacy and effectiveness of all internal controls and suggest improvements.

#### **Financial Performance:**

The financial results and performance for the year are elaborated in the Directors' Report.

#### **Human Resources:**

Harmonious relations continued to prevail with the employees. The total number of employees as on 31st March, 2021 were 13.

#### **Changes in Key Financial Ratios:**

The details of changes in Key Financial Ratios are as under:

Sr No.	Ratio	As on 31.03.2021	As on 31.03.2020
1	Debtors Turnover Ratio	5.06	
2	Inventory Turnover Ratio	6.53	6.33
3	Debt Equity Ratio	0.01	0.01
4	Current Ratio	1.34	1.65
5	Operating Profit Margin	4.57	5.24
6	Net Profit Margin	3.86	2.77
7	Return on Networth	17.57	12.41

The Return on Networth as on 31.03.2021 has improved due to favourable movement of global VAM prices, higher sales due to reduction in adverse impact of Covid-19 pandemic and lower fluctuations in foreign exchange rates.

#### INDEPENDENT AUDITORS' REPORT

To the Members of Vinyl Chemicals (India) Limited

#### Report on the Standalone Ind AS Financial Statements

#### Opinion

We have audited the accompanying Standalone Ind AS Financial Statements of **Vinyl Chemicals (India) Limited** ("the Company"), which comprise the Balance Sheet as at 31st March, 2021, the Statement of Profit and Loss (including Other Comprehensive Income), the Cash Flow Statement and the Statement of Changes in the Equity for the year then ended and a summary of the significant accounting policies and other explanatory information.

In our opinion and to the best of our information and according to the explanations given to us, the aforesaid Standalone Ind AS Financial Statements give the information required by the Companies Act,2013 ("the Act") in the manner so required and give a true and fair view in conformity with the Indian Accounting Standards prescribed under Section 133 of the Act read together with the Companies (Indian Accounting Standard) Rules, 2015,(Ind AS) and other accounting principles generally accepted in India, of the state of affairs of the Company as at 31st March, 2021, and its Profit, Total Comprehensive Income, its Cash Flows and Changes in the Equity for the year ended on that date.

#### **Basis for Opinion**

We have conducted our audit of the Standalone Ind AS Financial Statements in accordance with the Standards on Auditing specified under Section 143(10) of the Act (SAs). Our responsibilities under those Standards are further described in the *Auditor's Responsibilities for the Audit of the Standalone Ind AS Financial Statements* section of our report. We are independent of the Company in accordance with the Code of Ethics issued by the Institute of Chartered Accountants of India (ICAI) together with the independence requirements that are relevant to our audit of the Standalone Ind AS Financial Statements under the provisions of the Act and the Rules made thereunder and we have fulfilled our other ethical responsibilities in accordance with these requirements and the ICAI's Code of Ethics. We believe that the audit evidence we have obtained is sufficient and appropriate to provide a basis for our audit opinion on the Standalone Ind AS Financial Statements.

#### **Key Audit Matters**

Key audit matters are those matters that, in our professional judgment, were of most significance in our audit of the financial statements of the current period. We have determined that there are no key audit matters to communicate in our report.

#### Information Other than the Standalone Ind AS Financial Statements and Auditor's Report thereon

The Company's Board of Directors is responsible for the preparation of the other information. The other information comprises of the information included in the Management Discussion and Analysis Report, Directors' Report including Annexures to the Directors' Report, Corporate Governance Report and Information for Shareholders but does not include the Standalone Ind AS Financial Statements and Auditor's Report thereon.

Our opinion on the Standalone Ind AS Financial Statements does not cover the other information and we do not express any form of assurance or conclusions thereon.

In connection with our audit of the Standalone Ind AS Financial Statements, our responsibility is to read the other information and in doing so, consider whether the other information is materially inconsistent with the Standalone Ind AS financial statements or our knowledge obtained during the course of our audit or otherwise appears to be materially misstated.

If, based on the work we have performed, we conclude that there is a material misstatement of this other information, we are required to report that fact. We have nothing to report in this regard.

#### Management's Responsibility for the Standalone Ind AS Financial Statements

The Company's Board of Directors is responsible for the matters stated in Section 134(5) of the Act with respect to the preparation of these Standalone Ind AS Financial Statements that give a true and fair view of the financial position, financial performance including Other Comprehensive Income, Cash Flows and Changes in Equity of the Company in accordance with the accounting principles generally accepted in India, including Ind AS. This responsibility also includes maintenance of adequate accounting records in accordance with the provisions of the Act for safeguarding of the assets of the Company and for preventing and detecting frauds and other irregularities; selection and application of appropriate accounting policies; making judgments and

estimates that are reasonable and prudent; and design, implementation and maintenance of adequate internal financial controls, that were operating effectively for ensuring the accuracy and completeness of accounting records, relevant to the preparation and presentation of the Standalone Ind AS Financial Statements that give a true and fair view and are free from material misstatement, whether due to fraud or error.

In preparing the Standalone Ind AS Financial Statements, Management is responsible for assessing the Company's ability to continue as a going concern, disclosing, as applicable, matters related to going concern and using the going concern basis of accounting unless Management either intends to liquidate the Company or to cease operations or has no realistic alternative but to do so.

The Board of Directors are responsible for overseeing the Company's financial reporting process.

#### Auditor's Responsibility for the Audit of Standalone Ind AS Financial statements

Our objectives are to obtain reasonable assurance about whether the Standalone Ind AS Financial Statements as a whole are free from material misstatement, whether due to fraud or error and to issue an Auditor's Report that includes our opinion. Reasonable assurance is a high level of assurance, but is not a guarantee that an audit conducted in accordance with SAs will always detect a material misstatement when it exists. Misstatements can arise from fraud or error and are considered material if, individually or in the aggregate, they could reasonably be expected to influence the economic decisions of users taken on the basis of these Standalone Ind AS Financial Statements.

- As part of an audit in accordance with SAs, we exercise professional judgment and maintain professional skepticism
  throughout the audit. We also: Identify and assess the risks of material misstatement of the standalone Ind AS
  Financial Statements, whether due to fraud or error, design and perform audit procedures responsive to those
  risks and obtain audit evidence that is sufficient and appropriate to provide a basis for our opinion. The risk of not
  detecting a material misstatement resulting from fraud is higher than for one resulting from error, as fraud may
  involve collusion, forgery, intentional omissions, misrepresentations or the override of internal control.
- Obtain an understanding of internal financial controls relevant to the audit in order to design audit procedures that
  are appropriate in the circumstances. Under Section 143(3)(i) of the Act, we are also responsible for expressing
  our opinion on whether the Company has adequate internal financial control system in place and the operating
  effectiveness of such controls.
- Evaluate the appropriateness of accounting policies used and the reasonableness of accounting estimates and related disclosures made by Management.
- Conclude on the appropriateness of Management's use of the going concern basis of accounting and based on the audit evidence obtained, whether a material uncertainty exists related to events or conditions that may cast significant doubt on the Company's ability to continue as a going concern. If we conclude that a material uncertainty exists, we are required to draw attention in our Auditor's Report to the related disclosures in the Standalone Ind AS Financial Statements or if such disclosures are inadequate, to modify our opinion. Our conclusions are based on the audit evidence obtained up to the date of our auditor's report. However, future events or conditions may cause the Company to cease to continue as a going concern.
- Evaluate the overall presentation, structure and content of the Standalone Ind AS Financial Statements, including the disclosures and whether the Standalone Ind AS Financial Statements represent the underlying transactions and events in a manner that achieves fair presentation.

Materiality is the magnitude of misstatements in the standalone Ind AS Financial Statements that, individually or in aggregate, makes it probable that the economic decisions of a reasonably knowledgeable user of the financial statements may be influenced. We consider quantitative materiality and qualitative factors in (i) planning the scope of our audit work and in evaluating the results of our work; and (ii) to evaluate the effect of any identified misstatements in the financial statements.

We communicate with those charged with governance regarding, among other matters, the planned scope and timing of the audit and significant audit findings, including any significant deficiencies in internal control that we identify during our audit.

We also provide those charged with governance with a statement that we have complied with relevant ethical requirements regarding independence and to communicate with them all relationships and other matters that may reasonably be thought to bear on our independence, and where applicable, related safeguards.

### Vinyl Chemicals (India) Ltd. =

#### Report on Other Legal and Regulatory Requirements

- As required by the Companies (Auditor's Report) Order, 2016 ("the Order") issued by the Government of India in terms of Section 143(11) of the Act, we give in the Annexure "A" a statement on the matters specified in paragraphs 3 and 4 of the Order, to the extent applicable.
- 2. As required by Section 143(3) of the Act, we report that:
  - (a) We have sought and obtained all the information and explanations which to the best of our knowledge and belief were necessary for the purposes of our audit.
  - (b) In our opinion, proper books of account as required by law have been kept by the Company so far as it appears from our examination of those books.
  - (c) The Balance Sheet, Statement of Profit and Loss including Other Comprehensive Income, the Cash Flow Statement and Statement of Changes in Equity dealt with by this Report are in agreement with the books of account.
  - (d) In our opinion, the aforesaid Standalone Ind AS Financial Statements comply with the Accounting Standards specified under Section 133 of the Act.
  - (e) On the basis of the written representations received from the Directors as on 31st March, 2021 and taken on record by the Board of Directors, none of the Directors are disqualified as on 31st March, 2021 from being appointed as a Director in terms of Section 164(2) of the Act.
  - (f) With respect to the adequacy of the internal financial controls over financial reporting of the Company and the operating effectiveness of such controls, refer to our separate Report in "Annexure B". Our report expresses an unmodified opinion on the adequacy and operating effectiveness of the Company's internal financial control over financial reporting.
  - (g) With respect to the other matters to be included in the Auditor's Report in accordance with the requirements of Section 197(16) of the Act, as amended:
    - In our opinion and to the best of our information and according to the explanations given to us, the remuneration paid by the Company to its Directors during the year is in accordance with the provisions of Section 197 of the Act.
  - (h) With respect to the other matters to be included in the Auditor's Report in accordance with Rule 11 of the Companies (Audit and Auditors) Rules, 2014, in our opinion and to the best of our information and according to the explanations given to us:
    - The Company has disclosed the impact of pending litigations on its financial position in its Standalone Ind AS
       Financial Statements Refer Note 30 to the Standalone Ind AS Financial Statements:
    - The Company did not have any long-term contracts including derivative contracts; as such the question of commenting on any material foreseeable losses thereon does not arise;
    - iii. There has been no delay in transferring amounts required to be transferred, to the Investor Education and Protection Fund.

For Khanna & Panchmia Chartered Accountants Firm Reg. No. 136041W

> Devendra Khanna Partner

Membership No. 038987 UDIN No. : 21038987AAAAFJ7925

Place: Mumbai Date: 10<sup>th</sup> May, 2021

#### Annexure "A" to the Independent Auditors' Report

### (Referred to in Paragraph 1 under the heading of "Report on Other Legal and Regulatory Requirements" of our report of even date)

- (i) a) The Company has maintained proper records showing full particulars including quantitative details and situation of fixed assets.
  - b) As explained to us, the fixed assets have been physically verified by the Management in accordance with the phased programme of verification, which, in our opinion, is reasonable having regard to the size of the Company and the nature of its assets. According to information and explanations given to us, no material discrepancies were noticed on such verification.
  - c) Based on our audit procedures performed for the purpose of reporting the true and fair view of the Financial Statements and according to information and explanations given by the Management, the title deeds of immovable properties are held in the name of the Company.
- (ii) As explained to us, the inventories were physically verified during the year by the Management at reasonable intervals and no material discrepancies were noticed on such physical verification.
- (iii) According to the information and explanations given to us, the Company has not granted any loans, secured or unsecured, to companies, firms, Limited Liability Partnership or other parties covered in the register maintained under Section 189 of the Act. Accordingly, Clause 3(iii)(a), (b) and (c) of the Order are not applicable and hence not commented upon.
- (iv) According to the information and explanations given to us, the Company has not granted any loans, made investment or provided guarantee, which are covered by the provisions of Sections 185 and 186 of the Companies Act, 2013. Hence, reporting under Clause 3(iv) of the Order is not applicable.
- (v) The Company has not accepted any deposits from the public. Accordingly, Clause 3(v) of the Order is not applicable.
- (vi) The cost records prescribed under Section 148(1) of the Act are not applicable to the Company and hence, Clause 3(vi) of the Order is not applicable.
- (vii) a) According to the information and explanations given to us and the records of the Company examined by us, in our opinion, the Company has generally been regular in depositing undisputed statutory dues including Provident Fund, Employees' State Insurance, Income Tax, Sales Tax, Service tax, Goods and Services Tax, Customs Duty, Excise Duty, Value Added Tax, Cess and other statutory dues, as applicable, with the appropriate authorities. There were no undisputed amounts payable in respect of Provident Fund, Employees' State Insurance, Income Tax, Sales Tax, Service Tax, Goods and Services Tax, Customs Duty, Excise Duty, Value Added Tax, Cess and other material statutory dues in arrears as at March 31, 2021 for a period of more than six months from the date they became payable.
  - (b) According to information and explanations given to us and the records of the Company examined by us, in our opinion, there were no dues which have not been deposited in respect of Income Tax, Sales Tax, Service Tax Goods and Services Tax, Customs Duty, Excise Duty and Value Added Tax on account of any dispute except as mentioned below -

Name of Statute	Nature of Dues	Amount in ₹	Period to which the amount relates	Forum where dispute is pending
Sales Tax A	ct Sales Tax in	6,44,71,632	2005-06 to 2007-08,	Joint Commissioner (Appeals),
	Various States		2009-10, 2010-11	Maharashtra Sales Tax Tribunal

- (viii) In our opinion and according to information and explanations given to us, the Company has not defaulted in repayment of loans or borrowings to banks. The Company has not taken loans from any financial institutions and government nor issued any debentures.
- (ix) The Company has not raised moneys by way of initial public offer or further public offer (including debt instruments) or term loans and hence reporting under Clause 3(ix) of the Order is not applicable.
- (x) Based upon the audit procedures performed and according to the information and explanations given to us, no fraud by the Company or any fraud on the Company by its officers/employees has been noticed or reported during the year nor have we been informed about any such case by the Management.

## Vinyl Chemicals (India) Ltd. =

- (xi) In our opinion and according to information and explanations given to us, the Company has paid/provided remuneration in accordance with requisite approvals mandated by the provisions of Section 197 read with Schedule V of the Companies Act, 2013.
- (xii) As the Company is not Nidhi Company, the reporting under Clause 3(xii) of the Order is not applicable.
- (xiii) In our opinion and according to the information and explanations given to us, the Company is in compliance with Sections 177 and 188 of the Companies Act, 2013, where applicable, for all transactions with the related parties and the details of related party transactions have been disclosed in the financial statements etc. as required by the applicable accounting standards.
- (xiv) During the year, the Company has not made any preferential allotment or private placement of shares or fully or partly convertible debentures and hence, reporting under Clause 3(xiv) of the order is not applicable to the Company.
- (xv) In our opinion and according to the information and explanations given to us, during the year, the Company has not entered into any non-cash transactions with its Directors or persons connected with them and hence provisions of Section 192 of the Companies Act, 2013 are not applicable.
- (xvi) The Company is not required to be registered under Section 45-IA of the Reserve Bank of India Act, 1934.

For Khanna & Panchmia Chartered Accountants Firm Reg. No. 136041W

irm Reg. No. 136041W

Devendra Khanna

Partner Membership No. 038987 UDIN No. : 21038987AAAAFJ7925

Annexure "B" to the Independent Auditors' Report

(Referred to in Paragraph 2 (f) under the heading of "Report on Other Legal and Regulatory Requirements" of our report of even date)

Report on the Internal Financial Controls under Clause(i) of Sub-section 3 of Section 143 of the Companies Act, 2013 ("the Act")

We have audited the internal financial controls over financial reporting of **Vinyl Chemicals (India) Limited** ("the Company") as of March 31, 2021 in conjunction with our audit of the financial statements of the Company for the year ended on that date.

#### Management's Responsibility for Internal Financial Controls

The Company's Management is responsible for establishing and maintaining internal financial controls based on the internal control over financial reporting criteria established by the Company considering the essential components of internal control stated in the Guidance Note on Audit of Internal Financial Controls over Financial Reporting issued by the Institute of Chartered Accountants of India. These responsibilities include the design, implementation and maintenance of adequate internal financial controls that were operating effectively for ensuring the orderly and efficient conduct of its business, including adherence to company's policies, the safeguarding of its assets, the prevention and detection of frauds and errors, the accuracy and completeness of the accounting records, and the timely preparation of reliable financial information, as required under the Companies Act, 2013.

#### Auditors' Responsibility

Place: Mumbai

Date: 10th May, 2021

Our responsibility is to express an opinion on the Company's internal financial controls over financial reporting based on our audit. We conducted our audit in accordance with the Guidance Note on Audit of Internal Financial Controls over Financial Reporting (the "Guidance Note") and the Standards on Auditing, to the extent applicable to an audit of internal financial controls, both issued by the Institute of Chartered Accountants of India. Those Standards and the Guidance Note require that we comply with ethical requirements and plan and perform the audit to obtain reasonable assurance about whether adequate internal financial controls over financial reporting were established and maintained and if such controls operated effectively in all material respects.

Our audit involves performing procedures to obtain audit evidence about the adequacy of the internal financial control system over financial reporting and their operating effectiveness. Our audit of internal financial controls over financial reporting included obtaining an understanding of internal financial controls over financial reporting, assessing the risk that a material weakness exists and testing and evaluating the design and operating effectiveness of internal control based on the assessed risk. The procedures selected depend on the auditor's judgement, including the assessment of the risks of material misstatement of the financial statements, whether due to fraud or error.

We believe that the audit evidence we have obtained is sufficient and appropriate to provide a basis for our audit opinion on the Company's internal financial control system over financial reporting.

#### Meaning of Internal Financial Controls over Financial Reporting

A company's internal financial control over financial reporting is a process designed to provide reasonable assurance regarding the reliability of financial reporting and the preparation of financial statements for external purposes in accordance with generally accepted accounting principles. A company's internal financial control over financial reporting includes those policies and procedures that (1) pertain to the maintenance of records that, in reasonable detail, accurately and fairly reflect the transactions and dispositions of the assets of the company; (2) provide reasonable assurance that transactions are recorded as necessary to permit preparation of financial statements in accordance with generally accepted accounting principles and that receipts and expenditures of the company are being made only in accordance with authorisations of Management and Directors of the company; and (3) provide reasonable assurance regarding prevention or timely detection of unauthorised acquisition, use, or disposition of the company's assets that could have a material effect on the financial statements.

#### Inherent Limitations of Internal Financial Controls over Financial Reporting

Because of the inherent limitations of internal financial controls over financial reporting, including the possibility of collusion or improper Management override of controls, material misstatements due to error or fraud may occur and not be detected. Also, projections of any evaluation of the internal financial controls over financial reporting to future periods are subject to the risk that the internal financial control over financial reporting may become inadequate because of changes in conditions, or that the degree of compliance with the policies or procedures may deteriorate.

#### Opinion

In our opinion, to the best of information and explanations given to us, the Company has, in all materials respects, an adequate internal financial control system over financial reporting and such financial controls over financial reporting are operating effectively as at March 31, 2021 based on the internal control over financial reporting criteria established by the Company considering the essential components of internal control stated in the Guidance Note on Audit of Internal Financial Controls Over Financial Reporting issued by the Institute of Chartered Accountants of India.

For Khanna & Panchmia Chartered Accountants Firm Reg. No. 136041W

Devendra Khanna Partner Membership No. 038987

UDIN No.: 21038987AAAAFJ7925

Place: Mumbai Date: 10<sup>th</sup> May, 2021



Notes	-	31st March, 2021	31st March, 2020
	₹	₹	₹
3 17 4	20,39,902	69,40,909	21,04,271 3,08,330 63,44,367 87,56,968
5 6 7	73,22,47,584 54,59,22,974 1,10,73,06,865		47,82,26,926 47,41,76,137 45,58,54,227
8 9 10 11 12	10,97,09,062 79,22,710 57,258 15,000 17,93,78,200		10,63,25,517 86,99,977 38,000 13,45,087 2,24,56,821
13 14	1,83,43,984 66,25,11,135	68,08,55,119	1,83,43,984 59,31,46,853 61,14,90,837
15 16 17	49,47,308 52,14,512 68,112	1,02,29,932	49,47,308 13,14,498 ————————————————————————————————————
18			
19 20 21	1,95,93,40,808 3,41,32,751 40,81,972 8,59,980		91,80,00,972 1,80,10,114 13,93,823 7,22,108
			93,81,27,017
2 financial s	statements	2,68,95,00,562	1,55,58,79,660
		For and on beh	alf of the Board
President 8	P.C. Patel	Chairman & Ma	M.B. Parekh Inaging Director
	Gayatonde	The state of the	N.K. Parekh
	3 17 4 5 6 7 8 9 10 11 11 12 13 14 15 16 17 18	3 20,39,902 17 4 49,01,007  5 73,22,47,584 6 54,59,22,974 7 1,10,73,06,865 8 10,97,09,062 9 79,22,710 10 57,258 11 15,000 12 17,93,78,200  13 1,83,43,984 14 66,25,11,135  15 49,47,308 16 52,14,512 17 68,112  18  1,95,93,40,808 19 3,41,32,751 20 40,81,972 21 8,59,980  2 financial statements  P.C. Patel President & Secretary	3 20,39,902 17 4 49,01,007 4 49,01,007 69,40,909  5 73,22,47,584 6 54,59,22,974 7 1,10,73,06,865 8 10,97,09,062 9 79,22,710 10 57,258 11 15,000 12 17,93,78,200  2,68,25,59,653 2,68,95,00,562  13 1,83,43,984 14 66,25,11,135 68,08,55,119  15 49,47,308 16 52,14,512 17 68,112 17 68,112 1,02,29,932  18  1,95,93,40,808 19 3,41,32,751 20 40,81,972 21 8,59,980 1,99,84,15,511 2,68,95,00,562  financial statements  For and on behavior of the president & Secretary  President & Secretary  Chairman & Marketing 1,99,84,15,511 2,68,95,00,562

	Notes		31 <sup>st</sup> March, 2021	31 <sup>st</sup> Marcl 202
		₹	₹	
ncome				
Revenue from operations	22		4,04,15,22,865	3,72,32,75,72
Other income	23		1,36,74,481	3,72,88,01
otal Income			4,05,51,97,346	3,76,05,63,74
expenses				
Purchase of traded goods	24	4,06,63,14,601		3,33,96,05,32
Increase)/decrease in inventories of traded goods	25	(25,40,20,658)		18,47,27,37
Cost of traded goods sold			3,81,22,93,943	3,52,43,32,69
Employee benefit expenses	26		3,90,60,060	3,28,65,12
inance costs	27		4,64,174	5,11,59
Depreciation and amortization	3		64,369	68,24
Other expenses	28		5,08,77,591	10,28,87,96
otal Expenses			3,90,27,60,137	3,66,06,65,62
Profit before tax			15,24,37,209	9,98,98,1
ax expense				
Current tax	36	3,85,00,000		2,55,30,00
Deferred tax	36	4,23,615		(2,21,21
otal tax expenses			3,89,23,615	2,53,08,78
Profit for the year			11,35,13,594	7,45,89,3
Other Comprehensive Income				
ess: Remeasurement of defined benefit plan (Gratuity)	29		1,40,245	3,46,29
otal Comprehensive Income			11,33,73,349	7,42,43,04
arnings per share				
Basic			6.19	4.0
Diluted			6.19	4.0
Summary of significant accounting policies	2			
he accompanying notes are an integral part of the fi	nancial s	statements		
As per our report of even date For Khanna & Panchmia Chartered Accountants			For and on be	half of the Boa
Firm Reg. No. 136041W	Presiden	P.C. Patel t & Secretary	Chairman & M	M.B. Parel anaging Direct
<b>Devendra Khanna</b> Partner				
Mem.No. 38987	M.S	6. Gayatonde		N.K. Parel
	Chief Fin	ancial Officer		Direct



Changes in equity share capital during the year

#### STATEMENT OF CHANGES IN EQUITY FOR THE YEAR ENDED 31<sup>ST</sup> MARCH, 2021

a. Equity Share Capital: Amount (₹)

Balance at 1<sup>st</sup> April, 2019 1,83,43,984

Changes in equity share capital during the year –

Balance at 31<sup>st</sup> March, 2020 1,83,43,984

Balance at 31st March, 2021 1,83,43,984

#### b. Other Equity:

	Res	Reserves and Surplus			
	Capital Reserve (₹)	General Reserve (₹)	Surplus in Statement of Profit and Loss (₹)	Total (₹)	
Balance at 1 <sup>st</sup> April, 2019	54,46,752	11,73,40,204	44,91,72,119	57,19,59,075	
Profit for the year			7,45,89,336	7,45,89,336	
Other comprehensive income for the year, net of income tax			(3,46,296)	(3,46,296)	
Transfer to General Reserve			-	-	
Payment of dividends & dividend tax			(5,30,55,262)	(5,30,55,262)	
Balance at 31st March, 2020	54,46,752	11,73,40,204	47,03,59,897	59,31,46,853	
Profit for the year			11,35,13,594	11,35,13,594	
Other comprehensive income for the year, net of income tax			(1,40,245)	(1,40,245)	
Transfer to General Reserve			-	-	
Payment of dividends & dividend tax			(4,40,09,067)	(4,40,09,067)	
Balance at 31st March, 2021	54,46,752	11,73,40,204	53,97,24,179	66,25,11,135	

As per our report of even date

For Khanna & Panchmia Chartered Accountants

Firm Reg. No. 136041W

Devendra Khanna

Partner

Mem.No. 38987

Place : Mumbai Dated: 10<sup>th</sup> May, 2021 For and on behalf of the Board

P.C. Patel President & Secretary

Chairman & Managing Director

M.S. Gayatonde Chief Financial Officer N.K. Parekh Director

M.B. Parekh

	Notes	31 <sup>st</sup> March, 2021	31 <sup>st</sup> March
		₹	₹
Cash flows from operating activities			
Profit/(loss) before tax		15,24,37,209	9,98,98,117
Adjustments for:			
Interest income		(1,20,000)	(1,20,000)
Net (gain)/loss on sale of current investments		(1,12,29,438)	(1,39,17,524)
Net (gain)/loss on financial liabilities designated as at fair value through profit or loss		1,02,15,211	(2,32,43,161)
Net (gain)/loss on financial assets mandatorily measured at fair value through profit or loss		(18,64,175)	-
Finance costs		4,64,174	5,11,597
Remeasurement of defined benefit obligations through OCI (Gross)		(1,87,418)	(4,62,777
Depreciation & amortization of non-current assets		64,369	68,249
	_	14,97,79,932	6,27,34,50
Movements in working capital:			
Decrease/(increase) in fixed assets		-	-
Decrease/(increase) in inventories		(25,40,20,658)	18,47,27,37
Decrease/(increase) in trade & other receivables		(65,14,52,638)	18,29,03,74
(Increase)/decrease in other assets		(15,33,89,923)	(1,32,49,399
Increase/(decrease) in trade payables		1,04,13,39,836	13,61,19,68
Increase/(decrease) in provisions		40,37,886	5,73,85
Increase/(decrease) in other liabilities	_	18,95,575	49,92,27
Cash generated from Operations		13,81,90,010	55,88,02,01
Interest and other finance expenses		(4,64,174)	(5,11,597
Income taxes paid	_	(3,18,00,000)	(4,63,59,355
Cash Flow before extraordinary items		10,59,25,836	51,19,31,06
Extraordinary items		-	-
Net Cash from Operating Activities (A)	_	10,59,25,836	51,19,31,06
Cash flows from investing activities			
Sale/(Purchase) of financial assets (Net)		(5,86,53,224)	(43,84,78,406
Interest received		1,20,000	1,20,00

CASH FLOW STATEMENT FOR THE YEAR ENDED 31 <sup>ST</sup> MAR	CH, 2021		
	Notes	31 <sup>st</sup> March, 2021	31 <sup>st</sup> March, 2020
		₹	₹
Cash flows from financing activities			
Dividend paid (including dividend tax,where applicable) on equity shares		(4,40,09,067)	(5,30,55,262)
Net cash flows from/(used in) financing activities (C)		(4,40,09,067)	(5,30,55,262)
Net increase/(decrease) in cash and cash equivalents (A+B+C	;)	33,83,545	2,05,17,398
Cash and cash equivalents at the beginning of the year		10,63,25,517	8,58,08,119
Cash and cash equivalents at the end of the year		10,97,09,062	10,63,25,517
Components of cash and cash equivalents			
Cash on hand		20,820	18,531
Balances with banks - in current accounts		10,96,88,242	10,63,06,986
Total cash and cash equivalents		10,97,09,062	10,63,25,517
Summary of significant accounting policies	2		
As per our report of even date  For Khanna & Panchmia  Chartered Accountants		For and on	behalf of the Board
Firm Reg. No. 136041W	P.C. Pate		M.B. Parekh
Devendra Khanna Partner	ent & Secretar	y Chairman 8	& Managing Director
Mem.No. 38987	.S. Gayatondo		N.K. Parekh Director
Place : Mumbai			

Dated: 10th May, 2021

#### NOTES TO THE FINANCIAL STATEMENTS FOR THE YEAR ENDED 31<sup>ST</sup> MARCH. 2021

#### Notes to the financial statements for the year ended 31st March, 2021

#### Note 1

#### **Corporate Information**

The Company was incorporated in 1986 and is dealing in chemicals, mainly Vinyl Acetate Monomer (VAM). The equity shares of the Company are listed on BSE Ltd. (BSE) and National Stock Exchange of India Ltd. (NSE).

The address of its registered office is Regent Chambers,7<sup>th</sup> Floor, Jamnalal Bajaj Marg, 208 Nariman Point, Mumbai 400021.The address of principal place of business is Ramkrishna Mandir Road, Off Mathuradas Vasanji Road, Andheri (E), Mumbai 400059.

#### Note 2

#### **Significant Accounting Policies**

#### 2.1 Basis of accounting & preparation of financial statements

The financial statements of the Company have been prepared in accordance with the Indian Accounting Standards (Ind AS) prescribed under Section 133 of the Companies Act, 2013 (Act) read with Rule 3 of the Companies (Indian Accounting Standards) Rules, 2015 and the Companies (Indian Accounting Standards) Amendment Rules, 2016.

The financial statements have been prepared on the historical cost basis except for certain Financial Assets / Liabilities (including derivative instruments) which have been measured at fair values.

#### 2.2 Property, plant and equipment acquired separately & Depreciation

Freehold land is stated at cost and not depreciated.

Plant and Equipments and furniture are stated at cost less accumulated depreciation and accumulated impairment losses.

An item of property, plant and equipment is derecognised upon disposal or when no future economic benefits are expected to arise from the continued use of the asset. Any gain or loss arising on the disposal or retirement of an item of property, plant and equipment is determined as the difference between the sales proceeds and the carrying amount of the asset and is recognised in profit or loss.

Depreciation is recognised so as to write off the cost of assets (other than freehold land and capital work in progress) less their residual values over their useful lives, using the straight-line method as per the useful life prescribed in Schedule II to the Companies Act, 2013. The estimated useful lives, residual values and depreciation method are reviewed at the end of each reporting period, with the effect of any changes in estimate accounted for on a prospective basis.

#### Impairment of tangible assets

At the end of each reporting period, the Company reviews the carrying amounts of its assets to determine whether there is any indication that those assets have suffered an impairment loss. If any such indication exists, the recoverable amount of the asset is estimated in order to determine the extent of the impairment loss (if any).

Recoverable amount is the higher of fair value less costs of disposal and value in use.

If the recoverable amount of the asset is estimated to be less than its carrying amount, the carrying amount of the asset is reduced to its recoverable amount. An impairment loss is recognised in profit or loss.

#### 2.3 Inventories

Inventories are valued at lower of cost and net realisable value. Cost of inventories is determined on FIFO basis. Net realisable value represents the estimated selling price for inventories less all estimated costs of completion and estimated costs necessary to make the sale.

Obsolete, defective and slow / non-moving stocks are duly provided for.

#### 2.4 Provisions (other than employee benefits)

A provision is recognised when as a result of past event, the Company has a present legal or constructive obligation which can be reliably estimated and it is probable that an outflow of economic benefit will be required to settle the obligation.



Provisions (excluding retirement benefits) are determined based on the best estimate required to settle the obligation at the balance sheet date, taking into account the risks and uncertainties surrounding the obligation. These are reviewed at each balance sheet date and adjusted to reflect the current best estimates. Contingent liabilities are not recognised but disclosed in the Notes to the Financial Statements.

Contingent assets are not recognised but disclosed in the Notes to the Financial Statements, where an inflow of economic benefits is probable.

#### 2.5 Financial instruments

**2.5.1 Initial recognition & measurement**:Financial assets and financial liabilities are recognised when the Company becomes a party to the contractual provisions of the instruments.

At initial recognition, financial assets and financial liabilities are initially measured at fair value, except for trade receivables and payables which are measured at their transaction price. Transaction costs that are directly attributable to the acquisition or issue of financial assets and financial liabilities (other than financial assets and financial liabilities at fair value through profit or loss) are added to or deducted from the value of the financial assets or financial liabilities, as appropriate, on initial recognition. Transaction costs directly attributable to the acquisition of financial assets or financial liabilities at fair value through profit or loss are recognised in profit or loss.

**2.5.2 Subsequent measurement of financial assets**:All recognised financial assets are subsequently measured in their entirety at either amortised cost or fair value, depending on the classification of the financial assets.

Interest income is recognised in profit or loss and is included in the "Other income" line item.

#### 2.5.3 Impairment of financial assets

For Trade Receivables, the Company measures loss allowance at an amount equal to lifetime expected credit losses. The Company computes expected credit loss allowance based on a provision matrix which takes into account historical credit loss experience and adjusted for forward-looking information.

#### 2.5.4 Financial Liabilities

All financial liabilities (other than derivative financial instruments) are classified as subsequently measured at amortised cost using effective interest method where applicable. Interest expense is included in the "Finance costs" line item.

#### 2.5.5 Derecognition of financial assets and liabilities

The Company derecognises a financial asset when the contractual rights to the cash flows from the financial asset expire, or when the Company transfers the contractual rights to receive the cash flows of the financial asset in which substantially all the risks and rewards of ownership of the financial asset are transferred, or in which the Company neither transfers nor retains substantially all the risks and rewards of ownership of the financial asset and does not retain control of the financial asset.

The Company derecognises a financial liability (or a part of financial liability) when the contractual obligation is discharged, cancelled or expires.

#### 2.5.6 Derivative financial instruments

The Company holds derivative financial instruments such as currency options or foreign exchange forward contracts to hedge its exposure to foreign currency exchange rate risks.

Derivatives are initially recognised at fair value at the date the contracts are entered into. Subsequent to initial recognition, these contracts are measured at fair value and changes are recognised in profit or loss.

#### 2.6 Cash Flow Statement

Cash flows are reported using the indirect method, whereby profit / loss before extraordinary items and tax for the period is adjusted for the effects of transactions of non-cash nature, any deferrals or accruals of past or future operating cash receipts or payments. Cash flows from operating, investing and financing activities of the Company are segregated.

Cash and cash equivalents for the purpose of cash flow statement comprise of cash at bank & cash in hand, as reduced by bank overdrafts (if any).

#### 2.7 Employee benefits

Employee benefits include Provident Fund, Superannuation Fund, Employee State Insurance Scheme, Gratuity Fund, Compensated Absences, Anniversary Awards, Premature Death Pension Scheme and Total Disability Pension Scheme.

#### 2.7.1 Defined contribution plans

The Company's contribution to Provident Fund, Superannuation Fund and Employee State Insurance Scheme are considered as defined contribution plans and are charged as an expense based on the amount of contribution required to be made and when services are rendered by the employees.

#### 2.7.2 Defined benefit plans

For Defined Benefit Plans in the form of Gratuity Fund, the cost of providing benefits is determined using the Projected Unit Credit method, with actuarial valuations being carried out at each balance sheet date. Remeasurement, comprising actuarial gains and losses and the return on plan assets (excluding net interest) is reflected immediately in the Balance Sheet with a charge or credit recognised in other comprehensive income in the period in which they occur. Remeasurement recognised in other comprehensive income is reflected immediately in retained earnings and is not reclassified to profit or loss. Past service cost is recognised immediately for both vested and the non-vested portion. The retirement benefit obligation recognised in the Balance Sheet represents the present value of the defined benefit obligation, as reduced by the fair value of scheme assets. Any asset resulting from this calculation is limited taking into account the present value of available refunds and reductions in future contributions to the schemes.

#### 2.7.3 Short term and other long term employee benefits

A liability is recognised for benefits accruing to employees in respect of wages and salaries, annual leave and sick leave in the period in which the related service is rendered, at the undiscounted amount of the benefits expected to be paid in exchange for that service.

Liabilities recognised in respect of short-term employee benefits are measured at the undiscounted amount of the benefits expected to be paid in exchange for the related service.

Liabilities recognised in respect of other long-term employee benefits are measured at the present value of the estimated future cash outflows expected to be made by the Company in respect of services provided by employees up to the reporting date.

#### 2.8. Taxation:

- i. Current tax: The tax currently payable is based on taxable profit for the year. Taxable profit differs from 'profit before tax' as reported in the statement of profit and loss because of items of income or expense that are taxable or deductible in other years and items that are never taxable or deductible. The Company's current tax is calculated using applicable tax rates that have been enacted or substantively enacted by the end of the reporting period and the provisions of the Income Tax Act, 1961 and other tax laws, as applicable.
- ii. **Deferred tax**: Deferred tax is recognised on temporary differences between the carrying amounts of assets and liabilities in the financial statements and the corresponding tax bases used in the computation of taxable profit. Deferred tax liabilities are generally recognised for all taxable temporary differences. Deferred tax assets are generally recognised for all deductible temporary differences to the extent that it is probable that taxable profits will be available against which those deductible temporary differences can be utilised.

The carrying amount of deferred tax assets is reviewed at the end of each reporting period and reduced to the extent that it is no longer probable that sufficient taxable profits will be available to allow all or part of the asset to be recovered.

Deferred tax liabilities and assets are measured at the tax rates that are expected to apply in the period in which the liability is settled or the asset realised, based on tax rates (and tax laws) that have been enacted or substantively enacted by the end of the reporting period.

The measurement of deferred tax liabilities and assets reflects the tax consequences that would follow from the manner in which the Company expects, at the end of the reporting period, to recover or settle the carrying amount of its assets and liabilities.

iii. Current & Deferred tax for the year :Current and deferred tax are recognised in profit or loss, except when they relate to items that are recognised in other comprehensive income or directly in equity, in which case, the current and deferred tax are also recognised in other comprehensive income or directly in equity respectively.

#### 2.9. Revenue Recognition:

Revenue is recognised at a point in time when the performance obligation is satisfied & control of promised goods is transferred to customers, for an amount that reflects the consideration which the Company expects to receive in exchange for those goods.



## Vinyl Chemicals (India) Ltd. —

Revenue is based on the transaction price which is the consideration taking into account contractually defined terms of payment and excluding taxes or duties collected on behalf of the government, except otherwise mentioned. Thus, it excludes Sales Tax/ VAT/Goods and Services Tax (GST). It is measured at transaction price, net of returns, rebates and discounts.

Claims which are not of material nature/insurance claims etc. are accounted for when no significant uncertainties are attached to their eventual receipt. Negotiated price reduction obtained from supplier is accounted for as a part of 'Other operating revenue'.

#### 2.10 Foreign currency

At the end of each reporting period, monetary items (including financial assets and liabilities) denominated in foreign currencies are re-translated at the rates prevailing at that date. Non-monetary items that are measured in terms of historical cost in a foreign currency are not re-translated. Gains or losses arising from these translations are recognised in the Statement of Profit and Loss.

#### 2.11 Earnings Per Share:

In determining the earnings per share, the Company considers the net profit after tax and post tax effect of any extra-ordinary/exceptional item is shown separately. The number of shares considered in computing basic earnings per share is the number of shares outstanding at the end of the year.

#### 2.12 Critical accounting judgements and key sources of estimation of uncertainty

The preparation of the Company's financial statements requires Management i.e. the Directors of the Company to make judgements, estimates and assumptions that affect the application of accounting policies, reported amounts of assets, liabilities, income and expenses and accompanying disclosures and the disclosure of contingent liabilities. The estimates and associated assumptions are based on historical experience and other factors that are considered to be relevant. Actual results may differ from these estimates.

The estimates and underlying assumptions are reviewed on an ongoing basis. Revisions to accounting estimates are recognised in the period in which the estimate is revised if the revision affects only that period or in the period of the revision and future periods if the revision affects both current and future periods.

		3	As at 1 <sup>st</sup> March, 2021 ₹	As at 31 <sup>st</sup> March, 2020
Note 3				
Property, plant and equipment and capital work-in-pr	ogress (Net Bloo	ck)		
Carrying amounts of:				
Freehold land			18,57,310	18,57,310
Plant & Equipment			1 45 005	0.00.100
Plant & equipment Furniture & Fixtures			1,45,695 36,897	2,03,198 43,763
Turriture & Fixtures			20,39,902	21,04,271
	Freehold	Plant &	Furniture &	Total
	Land ₹	Equipment ₹	Fixtures ₹	₹
Cost or deemed cost (Gross Block)				`
Balance at 1st April , 2019	18,57,310	4,57,453	88,704	24,03,467
Additions	_	_	_	_
Disposals/ Adjustments	_	_	_	_
Balance at 31st March , 2020	18,57,310	4,57,453	88,704	24,03,467
Additions	_	_	_	_
Disposals/ Adjustments	_	_	_	_
Balance at 31st March , 2021	18,57,310	4,57,453	88,704	24,03,467
Accumulated depreciation and impairment				
Balance at 1st April, 2019	_	1,96,596	34,351	2,30,947
Depreciation expense	_	57,659	10,590	68,249
Balance at 31st March , 2020	_	2,54,255	44,941	2,99,196
Depreciation expense	_	57,503	6,866	64,369
Balance at 31st March , 2021	_	3,11,758	51,807	3,63,565
Carrying amount (Net Block)				
Balance at 1st April , 2019	18,57,310	2,60,857	54,353	21,72,520
Additions	_	_	_	_
Depreciation expense	_	57,659	10,590	68,249
Disposals/ Adjustments	_	_	_	_
Balance at 31st March , 2020	18,57,310	2,03,198	43,763	21,04,271
Additions	_	-	_	-
Disposals/ Adjustments	_	-	_	_
Depreciation expense	_	57,503	6,866	64,369
Balance at 31st March , 2021	18,57,310	1,45,695	36,897	20,39,902



	As at 31 <sup>st</sup> March, 2021 ₹	As at 31 <sup>st</sup> March, 2020 ₹
Note 4	•	•
Other Non-Current assets Loans - Non-Current Unsecured, considered good		
Loans and Advances to Employees & Others*	10,05,000	10,05,000
* Loans given for business purpose	10,05,000	10,05,000
Non-financial Assets - Others - Non-Current Advance Payment of Taxes (Net of Provisions Rs.7,39,03,504 as at 31st March,2020)	-	14,43,360
VAT Refund	38,96,007	38,96,007
Total other Non-Current assets	38,96,007 49,01,007	53,39,367 63,44,367
Note 5		
Inventories (At lower of cost and net realizable value)		
Stock in Trade (acquired for trading)	73,22,47,584	47,82,26,926
	73,22,47,584	47,82,26,926
Goods in transit included in the above stock	59,88,37,017	_
Note 6		

	As at 31 <sup>st</sup> March, 2021 Qty.	As at 31 <sup>st</sup> March, 2021 ₹	As at 31st March, 2020 Qty.	As at 31 <sup>st</sup> March, 2020 ₹
Investments in Mutual Funds				
Quoted				
Other investments				
ICICI Prudential-Money Market Fund	18,48,840	54,59,22,974	-	-
ICICI Prudential-Overnight Direct Growth Fund	_	-	44,00,756	47,41,76,137
Total	18,48,840	54,59,22,974	44,00,756	47,41,76,137

#### Note 7

#### **Financial Assets - Trade Receivables - Current**

**Financial Assets - Investments - Current** 

	As at 31 <sup>st</sup> March, 2021 <i>₹</i>	As at 31 <sup>st</sup> March, 2020 ₹
- Unsecured, considered good	1,10,73,06,865	45,58,54,227
<ul> <li>Considered doubtful</li> </ul>	25,777	_
	1,10,73,32,642	45,58,54,227
Less: Provision for doubtful receivables	25,777	_
	1,10,73,06,865	45,58,54,227

The average credit period on sales of goods is 47 days.

Before accepting any new customer, the Company uses market information & checks financial position to assess the potential customer's credit quality.

The Company has a policy of writing off bad debts on case to case basis since there are no major cases of defaults in the last five years.

	As at 31 <sup>st</sup> March, <b>2021</b> ₹	As at 31 <sup>st</sup> March, 2020 ₹
Note 8		
Cash and Cash Equivalents		
Cash on Hand	20,820	18,531
Balance with banks	,	,
In Current Accounts (including Remittances in Transit)	10,96,88,242	10,63,06,986
	10,97,09,062	10,63,25,517
Note 9		
Bank Balances other than Cash and Cash Equivalents		
Other Bank Balances		
Earmarked Accounts		
In unpaid dividend accounts	79,22,710	86,99,977
	79,22,710	86,99,977
Note 10 Loans - Current		
Unsecured, considered good		
Loans and Advances to Employees & Others*	57,258	38,000
*Loans given for business purpose	57,258	38,000
Note 11 Financial Assets - Others - Current		
Security deposit		
Unsecured, considered good	15,000	15,000
Other Receivables		
Derivative asset	-	13,30,087
	15,000	13,45,087
Note 12 Non financial Assets - Others - Current		
Prepaid Expenses	4,98,197	-
Advance Tax (Net of provision ₹ 6,40,30,000 & ₹ 7,85,00,000 as at 31.3.2020)	22,82,000	91,29,355
Others	17,65,98,003	1,33,27,466
	17,93,78,200	2,24,56,821



	As at 31 <sup>st</sup> March, 2021 ₹	As at 31 <sup>st</sup> March, 2020
Note 13	·	·
Share Capital		
Authorised Capital		
3,49,66,001 Equity Shares of ₹ 1 each	3,49,66,001	3,49,66,001
(3,49,66,001 Equity Shares of ₹ 1 each as at 31st March, 2020)		
	3,49,66,001	3,49,66,001
Issued Capital		
1,83,43,984 Equity Shares of ₹ 1 each, fully paid-up	1,83,43,984	1,83,43,984
(1,83,43,984 Equity Shares of ₹ 1 each as at 31st March, 2020)		
	1,83,43,984	1,83,43,984
Subscribed and Paid up Capital		
1,83,37,111 Equity Shares of ₹ 1 each, fully paid-up	1,83,37,111	1,83,37,111
(1,83,37,111 Equity Shares of ₹ 1 each as at 31st March, 2020)		
Add: Amount received on 6,873 forfeited equity shares (6,873 forfeited equity shares as at 31st March, 2020)	6,873	6,873
	1,83,43,984	1,83,43,984

Reconciliation of the number of shares and amount outstanding at the beginning and at the end of the reporting period:

reporting period.	No. of Shares	Amount ₹
Balance at 31st March, 2021 & 31st March, 2020	1,83,37,111	1,83,43,984

#### Terms/Rights attached to equity shares

The Company has only one class of equity shares having a par value of ₹ 1 per share. Each holder of equity shares is entitled to one vote per share.

In the event of liquidation, the equity shareholders are eligible to receive the remaining assets of the Company after distribution of all preferential amounts, in the proportion of their shareholding.

During the year ended 31st March, 2020, the Company had paid Final Dividend of ₹ 2.40 per equity share of ₹ 1 each for the Financial Year 2018-2019.

During the year ended 31st March, 2021, the Company had paid Final Dividend of ₹ 2.40 per equity share of ₹ 1 each for the Financial Year 2019-2020.

On 10th May, 2021, the Board of Directors of the Company have proposed a dividend of ₹3.75 per equity share in respect of the Financial Year ended 31st March, 2021 subject to the approval of shareholders at the Annual General Meeting. If approved, the dividend would result in a cash outflow of ₹ 6,87,64,166.

## Details of shareholders holding more than 5% shares in the Company:

Particulars	As at 31st N	larch, 2021	As at 31st N	larch, 2020
	No. of Shares held	% of Holding	No. of Shares held	% of Holding
Pidilite Industries Ltd.	74,51,540	40.64%	74,51,540	40.64%

	As at 31 <sup>st</sup> March, 2021 ₹	As at 31 <sup>st</sup> March, 2020 ₹
Note 14	`	`
Other Equity		
Capital Reserve	54,46,752	54,46,752
General Reserve	11,73,40,204	
Surplus in Statement of Profit and Loss	53,97,24,179	47,03,59,897
	66,25,11,135	59,31,46,853
a. Capital Reserve		
Balance as per last financial statements	54,46,752	54,46,752
b. General Reserve	54,46,752	54,46,752
Balance as per last financial statements	11,73,40,204	11,73,40,204
Balance as per last illiancial statements	11,73,40,204	11,73,40,204
c. Surplus in Statement of Profit and Loss		
Balance as per last financial statements	47.03.59.897	44,91,72,119
Add : Profit for the year	11,35,13,594	
Less: Final Equity Dividend of 2018-2019 paid in 2019-2020 & of 2019-2020 paid in 2020-2021		(4,40,09,067)
Tax on equity dividend	-	(90,46,195)
Add/(Less):Other comprehensive income	(1,40,245)	(3,46,296)
Closing Balance	53,97,24,179	47,03,59,897
Note 15		
Financial Liabilities - Borrowings -Non-current		
Deferred sales tax loan (unsecured)	49,47,308 <b>49,47,308</b>	49,47,308 <b>49,47,308</b>
Note 16		
Provisions - Non-Current		
Provision for leave benefits (long term)	7,86,729	7,80,700
Provision for tax	38,80,216	-
(Net of tax payment ₹ 3,00,000)		
Provision for gratuity (long term)	_ 5,47,567	_5,33,798
	52,14,512	13,14,498
Note 17		
Deferred Tax (Liabilities)/Assets (Net)	(4.00.470)	(00 70 1)
Tax effect of items constituting Deferred Tax Liabilities	(4,98,179)	(36,784)
Tax effect of items constituting Deferred Tax Assets	<u>4,30,067</u> <b>(68,112)</b>	3,45,114
	(00,112)	3,08,330
Note 18		
Financial Liabilities - Trade Payables - Current Trade Payables		
Total outstanding dues of micro enterprises and small enterprises	-	_
Total outstanding dues of creditors other than micro enterprises and small enterprises	1,95,93,40,808	91,80,00,972
	1,95,93,40,808	91,80,00,972

Note 19 Financial Liabilities - Others - Current Unpaid Dividend Accrued liabilities for expenses Derivative liability  Note 20 Non Financial Liabilities - Others - Current Statutory remittances Employee related liabilities Advances from customers  Note 21 Provisions-Current Provision for gratuity (short term) Provision for leave benefits (short term)  Note 22 Revenue from operations Sale of products (traded goods) Vinyl Acetate Monomer Other operating revenue Discount received Insurance claims received	79,22,711 1,73,24,916 88,85,124 3,41,32,751  25,46,737 2,16,308 13,18,927 40,81,972  6,14,030 2,45,950 8,59,980	86,99,978 93,10,136 ————————————————————————————————————
Financial Liabilities - Others - Current Unpaid Dividend Accrued liabilities for expenses Derivative liability  Note 20 Non Financial Liabilities - Others - Current Statutory remittances Employee related liabilities Advances from customers  Note 21 Provisions-Current Provision for gratuity (short term) Provision for leave benefits (short term)  Note 22 Revenue from operations Sale of products (traded goods) Vinyl Acetate Monomer Other operating revenue Discount received Insurance claims received	1,73,24,916 88,85,124 3,41,32,751 25,46,737 2,16,308 13,18,927 40,81,972 6,14,030 2,45,950	93,10,136 ————————————————————————————————————
Unpaid Dividend Accrued liabilities for expenses Derivative liabilities for expenses Derivative liabilities  Note 20 Non Financial Liabilities - Others - Current Statutory remittances Employee related liabilities Advances from customers  Note 21 Provisions-Current Provision for gratuity (short term) Provision for leave benefits (short term)  Note 22 Revenue from operations Sale of products (traded goods) Vinyl Acetate Monomer Other operating revenue Discount received Insurance claims received	1,73,24,916 88,85,124 3,41,32,751 25,46,737 2,16,308 13,18,927 40,81,972 6,14,030 2,45,950	93,10,136 ————————————————————————————————————
Accrued liabilities for expenses Derivative liability  Note 20 Non Financial Liabilities - Others - Current Statutory remittances Employee related liabilities Advances from customers  Note 21 Provisions-Current Provision for gratuity (short term) Provision for leave benefits (short term)  Note 22 Revenue from operations Sale of products (traded goods) Vinyl Acetate Monomer Other operating revenue Discount received Insurance claims received	1,73,24,916 88,85,124 3,41,32,751 25,46,737 2,16,308 13,18,927 40,81,972 6,14,030 2,45,950	93,10,136 ————————————————————————————————————
Note 20 Non Financial Liabilities - Others - Current Statutory remittances Employee related liabilities Advances from customers  Note 21 Provisions-Current Provision for gratuity (short term) Provision for leave benefits (short term)  Note 22 Revenue from operations Sale of products (traded goods) Vinyl Acetate Monomer Other operating revenue Discount received Insurance claims received	88,85,124 3,41,32,751  25,46,737 2,16,308 13,18,927 40,81,972  6,14,030 2,45,950	1,80,10,114 4,79,233 2,11,371 7,03,219 13,93,823 5,94,451 1,27,657
Note 20 Non Financial Liabilities - Others - Current Statutory remittances Employee related liabilities Advances from customers  Note 21 Provisions-Current Provision for gratuity (short term) Provision for leave benefits (short term)  Note 22 Revenue from operations Sale of products (traded goods) Vinyl Acetate Monomer Other operating revenue Discount received Insurance claims received	3,41,32,751 25,46,737 2,16,308 13,18,927 40,81,972 6,14,030 2,45,950	4,79,233 2,11,371 7,03,219 13,93,823 5,94,451 1,27,657
Non Financial Liabilities - Others - Current Statutory remittances Employee related liabilities Advances from customers  Note 21 Provisions-Current Provision for gratuity (short term) Provision for leave benefits (short term)  Note 22 Revenue from operations Sale of products (traded goods) Vinyl Acetate Monomer Other operating revenue Discount received Insurance claims received	25,46,737 2,16,308 13,18,927 <b>40,81,972</b> 6,14,030 2,45,950	4,79,233 2,11,371 7,03,219 13,93,823 5,94,451 1,27,657
Non Financial Liabilities - Others - Current Statutory remittances Employee related liabilities Advances from customers  Note 21 Provisions-Current Provision for gratuity (short term) Provision for leave benefits (short term)  Note 22 Revenue from operations Sale of products (traded goods) Vinyl Acetate Monomer Other operating revenue Discount received Insurance claims received	2,16,308 13,18,927 <b>40,81,972</b> 6,14,030 2,45,950	2,11,371 7,03,219 13,93,823 5,94,451 1,27,657
Statutory remittances Employee related liabilities Advances from customers  Note 21 Provisions-Current Provision for gratuity (short term) Provision for leave benefits (short term)  Note 22 Revenue from operations Sale of products (traded goods) Vinyl Acetate Monomer Other operating revenue Discount received Insurance claims received	2,16,308 13,18,927 <b>40,81,972</b> 6,14,030 2,45,950	2,11,371 7,03,219 13,93,823 5,94,451 1,27,657
Employee related liabilities Advances from customers  Note 21 Provisions-Current Provision for gratuity (short term) Provision for leave benefits (short term)  Note 22 Revenue from operations Sale of products (traded goods) Vinyl Acetate Monomer Other operating revenue Discount received Insurance claims received	2,16,308 13,18,927 <b>40,81,972</b> 6,14,030 2,45,950	2,11,371 7,03,219 13,93,823 5,94,451 1,27,657
Note 21 Provisions-Current Provision for gratuity (short term) Provision for leave benefits (short term)  Note 22 Revenue from operations Sale of products (traded goods) Vinyl Acetate Monomer Other operating revenue Discount received Insurance claims received	13,18,927 40,81,972 6,14,030 2,45,950	7,03,219 13,93,823 5,94,451 1,27,657
Note 21 Provisions-Current Provision for gratuity (short term) Provision for leave benefits (short term)  Note 22 Revenue from operations Sale of products (traded goods) Vinyl Acetate Monomer Other operating revenue Discount received Insurance claims received	<b>40,81,972</b> 6,14,030 2,45,950	13,93,823 5,94,451 1,27,657
Provisions-Current Provision for gratuity (short term) Provision for leave benefits (short term)  Note 22 Revenue from operations Sale of products (traded goods) Vinyl Acetate Monomer Other operating revenue Discount received Insurance claims received	6,14,030 2,45,950	5,94,451 1,27,657
Provisions-Current Provision for gratuity (short term) Provision for leave benefits (short term)  Note 22 Revenue from operations Sale of products (traded goods) Vinyl Acetate Monomer Other operating revenue Discount received Insurance claims received	2,45,950	1,27,657
Provision for gratuity (short term) Provision for leave benefits (short term)  Note 22 Revenue from operations Sale of products (traded goods) Vinyl Acetate Monomer Other operating revenue Discount received Insurance claims received	2,45,950	1,27,657
Provision for leave benefits (short term)  Note 22 Revenue from operations Sale of products (traded goods)  Vinyl Acetate Monomer Other operating revenue Discount received Insurance claims received	2,45,950	1,27,657
Note 22 Revenue from operations Sale of products (traded goods) Vinyl Acetate Monomer Other operating revenue Discount received Insurance claims received		
Revenue from operations Sale of products (traded goods) Vinyl Acetate Monomer Other operating revenue Discount received Insurance claims received	8,59,980	7,22,108
Revenue from operations Sale of products (traded goods) Vinyl Acetate Monomer Other operating revenue Discount received Insurance claims received		
Other operating revenue Discount received Insurance claims received		
Discount received Insurance claims received	3,95,34,10,649	3,61,09,25,364
Insurance claims received	0.70.40.747	44.00.50.004
=	8,79,18,717	11,23,50,364
=	1,93,499	
	4,04,15,22,865	3,72,32,75,728
Note 23		
Other income	4 00 000	4 00 000
Interest income on Deposit	1,20,000	1,20,000
Net gain arising on financial assets/liabilities designated as at Fair Value Through Profit or Loss (FVTPL)	18,64,175	2,31,69,669
Net gain on sale of current investments	1,12,29,438	1,39,17,524
Miscellaneous income		
Miscellaneous receipts	4,60,868	80,823
=	1,36,74,481	3,72,88,016
Note 24		
Purchase of traded goods		
_	4,06,63,14,601	3,33,96,05,325
<del>-</del>	4,06,63,14,601	3,33,96,05,325

	As at	As at
	31 <sup>st</sup> March, 2021	31 <sup>st</sup> March, 2020
	2021	2020 ₹
Note 25	•	`
(Increase)/Decrease in inventories of traded goods		
Inventories at the beginning of the year	47,82,26,926	66,29,54,296
Less: Inventories at the end of the year	73,22,47,584	47,82,26,926
	(25,40,20,658)	18,47,27,370
Note 26		
Employee benefits expenses Salary,wages,allowances, bonus etc.	3,69,40,752	3,11,65,694
Contribution to provident and other funds	14,43,286	13,21,611
Staff welfare expenses	6,76,022	3,77,817
Clair World CApprison	3,90,60,060	3,28,65,122
Note 27		-, -,,
Finance costs		
Interest expense	45,731	10,562
Bank charges	4,18,443	5,01,035
	4,64,174	5,11,597
Note 28		
Other expenses		
Insurance	19,24,509	24,04,804
Rent	56,800	48,800
Rates & Taxes	-	600
Repairs to others	53,450	88,946
Printing and stationery	22,915	44,561
Postage and telephone	98,563	1,04,555
Travelling and conveyance	2,46,413	6,56,884
Motor car expenses	8,10,879	7,20,792
Provision for doubtful debts	25,777	_
Directors' sitting fees	5,20,500	4,78,500
Commission to non-executive directors	15,00,000	6,00,000
Payments to auditor (refer details below)	7,65,000	6,71,500
Exchange loss on foreign currency transactions and translation (net)	2,81,71,697	8,92,09,186
Net loss arising on financial assets/liabilities designated as at FVTPL	1,02,15,211	21,594
Contribution towards CSR.	25,00,000	27,00,000
Miscellaneous expenses	39,65,877	51,37,242
whoodharicous experises	5,08,77,591	10,28,87,964
		10,20,07,304
Payments to Auditor		
As Auditor		
Audit fee	4,00,000	4,00,000
Tax audit fee	50,000	50,000
VAT audit fee	-	70,000
In other capacity		
For other services (certification fees)	3,15,000	1,51,500
	7,65,000	6,71,500

	As at 31 <sup>st</sup> March, 2021 ₹	As at 31 <sup>st</sup> March, 2020 ₹
Note 29		
Other Comprehensive Income		
Actuarial (gains)/losses	1,87,418	4,62,777
Less: Tax effect on Other Comprehensive Income	47,173	1,16,481
	1,40,245	3,46,296
Note 30		
Contingent liabilities not provided for		
Claims against the Company not acknowledged as debts comprise of: Sales Tax claims disputed by the Company relating to issue of declaration forms, set-off & classification of sales	6,44,71,632	6,44,71,632

#### Note 31

# Details of dues to micro and small enterprises

The Company did not have any time during the year, amount due to small and medium enterprises (SME) which is outstanding for more than 45 days. Further, no interest is paid/payable to such SME creditors. The above information has been determined to the extent such parties have been identified on the basis of information available with the Company.

## Note 32

# Related party disclosures:

i		Names of related parties and relationship:		
		Pidilite Industries Limited	-	Promoter Company (holds 40.64% of equity shares of the Company)
		Pidilite Speciality Chemicals Bangladesh Private Limited	-	Subsidiary of Promoter Company
		Pidilite Lanka (Private) Limited	-	Subsidiary of Promoter Company
i	i.	Key Managerial Personnel	_	Shri M.B. Parekh, Chairman and Managing Director
				Shri P.C. Patel, President & Company Secretary
				Shri M.S. Gayatonde, Chief Financial Officer
i	ii.	Other Directors	-	Sarva Shri N.K. Parekh, A.B. Parekh, R.M. Gandhi, A.D. Mavinkurve & Smt. Y.J. Mogrelia

iv.	ransactions with related parties are as follows:	As at 31 <sup>st</sup> March, 2021 ₹	As at 31 <sup>st</sup> March, 2020 ₹
	a. Sales and related income (excluding tax)		
	i) Pidilite Industries Limited	3,48,46,53,841	3,20,26,24,549
	ii) Pidilite Speciality Chemicals Bangladesh Private Limited	2,10, 24,143	72,02,845
	iii) Pidilite Lanka (Private) Ltd.	40,79,577	48,77,128
	o. Sitting fees to Directors	5,20,500	4,78,500
	c. Commission to Directors	15,00,000	6,00,000
	I. Commission to Managing Director	79,00,000	33,00,000
	e. Payment to Chief Financial Officer	31,33,100	28,37,892
	Outstanding balance :		
	Debtors		
	i) Pidilite Industries Limited	1,03,89,67,661	35,41,29,569
	ii) Pidilite Speciality Chemicals Bangladesh Private Limited	55,49,786	26,42,378
	iii) Pidilite Lanka (Private) Ltd.	27,12,056	27,79,724
	Except 32 (iv)(b),(c),(d) & (e), the rest of the above transactions are with Pidilite Industries Limited & its subsidiaries.  No amounts have been written off or written back during the year respect of debts due from or to related parties.		
Not	33		
Ear	nings per share (EPS)		
	putation for both basic and diluted earnings per share of ₹ 1 each vious year ₹ 1 each):		
a.	Profit as per statement of profit & loss available for equity shareholders	11,35,13,594	7,45,89,336
b.	Number of equity shares for basic and diluted earnings per share computation	1,83,37,111	1,83,37,111
c.	Basic and diluted earnings per share (₹)	6.19	4.07

# Note 34

# Segment information

The Company's current business activity has only one primary reportable segment, namely trading in chemicals.

# Vinyl Chemicals (India) Ltd.

#### Note 35

#### Gratuity

The Company has classified various employee benefits as under:

#### A) Defined Contribution Plans

- (a) Provident Fund
- (b) Superannuation Fund

The Provident Fund is operated by the Regional Provident Fund Commissioner and the Superannuation Fund is administered by the LIC of India as applicable for all eligible employees. Under the schemes, the Company is required to contribute a specified percentage of payroll cost to the retirement benefit schemes to fund the benefits. These funds are recognised by the Income Tax Authorities.

#### The Company has recognised the following amounts in the Statement of Profit and Loss:

		For the year	r ended
		31 <sup>st</sup> March, 2021	31 <sup>st</sup> March, 2020
		₹	₹
(i)	Contribution to Provident Fund	7,42,088	6,55,664
(ii)	Contribution to Employees' Superannuation Fund	1,29,024	1,15,200
(iii)	Contribution to Employees' Pension Scheme 1995	1,65,000	1,92,500
(iv)	Contribution to National Pension Scheme	1,25,028	1,11,636
		11,61,140	10,75,000

#### B) Defined Benefit Plans

- (a) Gratuity
- (b) Compensated Absences

Valuations in respect of above have been carried out by independent actuary as at the balance sheet date, based on the following assumptions:

		Valuations	as at
		31 <sup>st</sup> March, 2021	31 <sup>st</sup> March, 2020
(i)	Discount Rate (per annum)	6.44%	6.04%
(ii)	Rate of increase in Compensation levels (per annum)	6.50%	6.50%
(iii)	Expected Rate of Return on Assets	6.44%	6.04%
(iv)	Attrition Rate	2.00%	2.00%
(v)	Retirement Age	60 years	60 years

- (vi) The expected rate of return on plan assets is determined after considering several applicable factors such as the composition of the plan assets, investment strategy, market scenario, etc. In order to protect the capital and optimise returns within acceptable risk parameters, the plan assets are well diversified.
- (vii) The discount rate is based on the prevailing market yields of Government of India securities as at the balance sheet date for the estimated term of the obligations.
- (viii) The estimate of future salary increases considered, takes into account the inflation, seniority, promotion, increments and other relevant factors.

		31 <sup>st</sup> March 2021 Gratuity Funded (₹)	31 <sup>st</sup> Ma 20 Grati Fund
Cha	nges in Present value of Obligation	( )	
(a)	Opening Present value of Obligation	54,37,599	44,33,
(b)	Interest cost	3,28,431	3,31,
(c)	Service cost	2,14,000	1,89,
(d)	Benefits paid	(8,14,400)	
(e)	Actuarial (Gain)/Loss	2,37,356	4,83,
(f)	Closing Present value of Obligation	54,02,986	54,37,
Cha	nges in Fair value of Plan Assets		
(a)	Opening Fair value of Plan Assets	43,09,350	36,67,
(b)	Expected Return on Plan Assets	49,938	21,
(c)	Actuarial Gain/(Loss)	_	
(d)	Employer's Contributions	4,36,216	3,46,
(e)	Interest income	2,60,285	2,73,
(f)	Benefits Paid	(8,14,400)	
(g)	Closing Fair value of Plan Assets	42,41,389	43,09,
Actu	ual Return on Plan Assets		
(a)	Expected Return on Plan Assets	49,938	21,
(b)	Actuarial Gain/(Loss) on Plan Assets	_	
(c)	Actual Return on Plan Assets	49,938	21,
Perc	centage of each category of Plan Assets to total closing fair value		
Adm	inistered by Life Insurance Corporation of India	42,41,389	43,09,
	onciliation of the Present Value of Defined Present Obligations Fair Value of Assets		
(a)	Closing Present Value of Funded Obligation	54,02,986	54,37,
(b)	Closing Fair Value of Plan Assets	42,41,389	43,09,
(c)	Funded Asset/(Liability) recognised in the Balance Sheet (b - a)	(11,61,597)	(11,28,2
Amo	ounts recognized in the Balance Sheet		
(a)	Closing Present value of Obligation	(54,02,986)	(54,37,5
(b)	Closing Fair value of Plan Assets	42,41,389	43,09,
(c)	Asset/(Liability) recognized in the Balance Sheet (a + b)	(11,61,597)	(11,28,2
Ехр	enses recognized in the Statement of Profit and Loss and OCI		
(a)	Service Cost	2,14,000	1,89,
(b)	Interest Cost	68,146	57,
(c)	Total Expenses recognized in the Statement of Profit and Loss	2,82,146	2,46,
(d)	Expected Return on Plan Assets	(49,938)	(21,0
(e)	Net Actuarial (Gain)/Loss recognised in OCI	2,37,356	4,83,
(f)	Total Expenses recognized in Comprehensive Income	1,87,418	4,62,
(g)	Total Expenses recognized in Profit & Loss & OCI (c + f)	4,69,564	7,09,



	For the year	r ended
	31 <sup>st</sup> March, 2021 (₹)	31 <sup>st</sup> March, 2020 (₹)
Sensitivity Analysis		
Defined Benefit Obligation		
Discount Rate		
Discount Rate - 1%	3,03,786	3,00,266
Discount Rate + 1%	(2,74,332)	(2,70,668)
Salary Increase Rate		
Rate - 1%	(1,92,250)	(1,83,058)
Rate + 1%	2,10,062	1,99,775

Actuarial gains and losses in respect of defined benefit plans are recognised in the financial statements through Other Comprehensive Income.

Through its defined benefit plans, the Company is exposed to a number of risks, the most significant of which are detailed below:

#### **Asset volatility**

The plan liabilities are calculated using a discount rate set with references to government bond yields; if plan assets under-perform compared to the government bonds' discount rate, this will create or increase a deficit.

As the plans mature, the Company intends to reduce the level of investment risk by investing more in assets that better match the liabilities.

#### Changes in bond yields

A decrease in government bond yields will increase plan liabilities, although this is expected to be partially offset by an increase in the value of the plans' bond holdings.

#### Life expectancy

The majority of the plan's obligations are to provide benefits for the service life of the member, so increases in service life expectancy will result in an increase in the plan's liabilities. This is particularly significant in the Company's defined benefit plans, where inflationary increases result in higher sensitivity to changes in service life expectancy.

Note 36 Current Tax & Deferred taxation		As at 31 <sup>st</sup> March, 2021 ₹	As at 31 <sup>st</sup> March, 2020 ₹
Current Tax			
Current Tax for current year	_	3,85,00,000	2,55,30,000
		3,85,00,000	2,55,30,000
Deferred tax (liability)/asset	_		
Balance as per last financial statements	(A)	3,08,330	(29,370)
Due to depreciation on fixed assets		7,818	21,475
Due to provision for doubtful debts		6,488	_
Provision for leave encashment		31,292	1,85,019
Due to Ind AS adjustments	_	(4,69,213)	14,725
Net (debit)/credit to Profit & Loss	(B)	(4,23,615)	2,21,219
Net (debit)/credit to Other Comprehensive Income	(C) _	47,173	1,16,481
Closing balance	(A+B+C)	(68,112)	3,08,330

The above working of deferred tax is based on assessment orders where assessments are completed and on return of income in other cases.

Det	e 37 ails of Option/Forward Contracts and Unhedged fo osure	oreign currency	As at 31 <sup>st</sup> March, 2021 ₹	As at 31 <sup>st</sup> March, 2020 ₹
a.	Details of option/forward contracts outstanding as at the balance sheet date:	:		
	Particulars US\$ 2,07,78,535.65 (previous year US\$1,00,38,912.02)	Purpose Import of trading goods	1,52,78,45,726	75,71,34,744
b.	Details of unhedged foreign currency exposure as at the balance sheet date:			
	Particulars US\$ 57,62,080.85 (previous year US\$ 24,86,423.68)	Purpose Import trade payables	42,36,85,805	18,75,26,074
Not	e 38			
Exp	enditure in foreign currency			
	C.I.F. value of traded goods		3,92,10,02,694	3,24,19,45,366
Not	e 39			
	nings in foreign exchange ort of goods on FOB basis		2,51,03,720	1,20,79,973
	urance claims received		1,93,499	-
Reb	pate/Price adjustment received		8,79,18,717	11,23,50,364
			11,32,15,936	12,44,30,337
No	re 40			
Fin	ancial Instruments			
i.	Capital Management The Company manages its capital to ensure that concerns while maximising the return to stakeholde The capital structure of the Company consists of onl externally imposed capital requirements.	rs through the optimum u	tilisation of the eq	uity balance.
ii.	Categories of financial instruments			
			As at 31 <sup>st</sup> March, 2021 ₹	As at 31 <sup>st</sup> March, 2020 ₹
	Financial assets		`	
	Measured at FVTPL			
	(i) Investments in Mutual Funds		54,59,22,974	47,41,76,137
	Measured at amortised cost (i) Trade Receivables		1,10,73,06,865	45,58,54,227
	(ii) Cash and cash equivalents		10,97,09,062	10,63,25,517
	(iii) Bank balances other than (ii) above		79,22,710	86,99,977
	(iv) Loans		57,258	38,000
	(v) Foreign exchange option / forward contracts		_	13,30,087
	(vi) Security deposits *	-	15,000	15,000
	Total	=	1,77,09,33,869	1,04,64,38,945
	* Included in other financial assets			



	As at 31 <sup>st</sup> March, <b>2021</b> ₹	As at 31 <sup>st</sup> March, 2020 ₹
Financial liabilities		
Measured at FVTPL		
(i) Foreign exchange option/forward contracts	88,85,124	_
Measured at amortised cost		
i) Borrowings	49,47,308	49,47,308
ii) Trade payables	1,95,93,40,808	91,80,00,972
iii) Other financial liabilities	2,52,47,627	1,80,10,114
	1,99,84,20,867	94,09,58,394

## iii. Financial risk management objectives

The Company's Corporate Treasury function provides services to the business, co-ordinates access to domestic and international financial markets, monitors and manages the financial risks relating to the operations of the Company through internal risk reports which analyse exposures by degree and magnitude of risks. These risks include market risk, credit risk and liquidity risk.

The Company seeks to minimise the effects of these risks by using derivative financial instruments to hedge risk exposures. The use of financial derivatives is governed by the Company's policies approved by the board of directors, which provide written principles on foreign exchange risk, credit risk, the use of financial derivatives and non-derivative financial instruments, and the investment of excess liquidity. Compliance with policies and exposure limits is reviewed by the internal auditors on a continuous basis. The Company does not enter into or trade financial instruments, including derivative financial instruments, for speculative purposes.

#### iv. Market risk

The Company's activities expose it primarily to the financial risk of changes in foreign currency exchange rates (see note below). The Company enters into vanilla currency options or forward foreign exchange contracts to manage its exposure to foreign currency risk of imports.

#### v. Foreign currency sensitivity analysis

The Company undertakes transactions denominated in foreign currencies; consequently, exposures to exchange rate fluctuations arise.

Exchange rate exposures are managed within approved policy parameters .

The carrying amounts of the Company's foreign currency denominated monetary assets and monetary liabilities at the end of the reporting period are as follows:

Particulars	Forward contracts/ options Value in Foreign Currency		Valu	e (₹)
	31 <sup>st</sup> March, 31 <sup>st</sup> March, 2021 2020		31 <sup>st</sup> March, 2021	31 <sup>st</sup> March, 2020
Amounts payable in foreign currency on account of the following:				
USD	2,07,78,536	1,00,38,912	1,52,78,45,726	75,71,34,744
Average Exchange rate USD Buy (₹ per USD)			74.12	71.01

The Company is mainly exposed to the USD.

The following table details the Company's sensitivity to a 2% increase and decrease in INR against the relevant foreign currency. 2% is the sensitivity rate used when reporting foreign currency risk internally to Key Management Personnel and represents Management's assessment of the reasonably possible change in foreign exchange rates. The sensitivity analysis includes only outstanding foreign currency denominated monetary items and adjusts their translation at the period end for a 2% change in foreign currency rates.

A negative number below indicates a decrease in profit or equity where the INR weakens 2% against USD. For a 2% strengthening of the INR against USD, there would be a comparable impact on the profit or equity, and the balances below would be positive.

Particulars	USD impact	
	F.Y. 2020-2021	F.Y. 2019-2020
Impact on profit or loss for the year	(3,05,56,915)	(1,51,42,695)

This is mainly attributable to the exposure outstanding on USD payables towards imports.

In Management's opinion, the sensitivity analysis is unrepresentative of the inherent foreign exchange risk because the exposure at the end of the reporting period does not reflect the exposure during the year.

The line-items in the balance sheet that include the above hedging instruments are "Other financial liabilities".

The aggregate amount of MTM loss/gain under options/forward foreign exchange contracts recognised in profit or loss for the year, is Loss of ₹ 1,02,15,211 (Gain of ₹ 2,31,69,669 in 2019-2020).

#### vi Credit risk management

Credit risk refers to the risk that a counterparty will default on its contractual obligations resulting in financial loss to the Company.

Trade receivables consist of customers spread across diverse industries and geographical areas.

Apart from Pidilite Industries Ltd., the largest customer of the Company, the Company does not have significant credit risk exposure to any single counterparty.

The credit risk on liquid plus funds and derivative financial instruments is limited because the counterparties are fund houses and banks with high credit-ratings assigned by international credit-rating agencies.

#### vii Liquidity risk management

As the Company is engaged in trading of chemicals, it enjoys a higher credit period from its suppliers as compared to the credit period extended to its customers. Consequently, the Company 's liquidity position is normally strong thereby substantially reducing the requirement of obtaining external finances.

Ultimate responsibility for liquidity risk management rests with the Board of Directors, which has established an appropriate liquidity risk management framework for the management of the Company's short-term, medium-term and long-term funding and liquidity management requirements. The Company manages liquidity risk by maintaining adequate reserves, banking facilities and reserve borrowing facilities, by continuously monitoring forecast and actual cash flows, and by matching the maturity profiles of financial assets and liabilities.

The Note given below sets out details of additional undrawn facilities that the Company has at its disposal to further reduce liquidity risk:

Financing facilities	As at 31 <sup>st</sup> March, 2021 ₹	As at 31 <sup>st</sup> March, 2020 ₹
Secured Bank Overdraft/WCDL facility/Term Loan		
- amount used	_	_
- amount unused	9,00,00,000	9,00,00,000
	9,00,00,000	9,00,00,000

#### viii Fair value measurements

Some of the Company's financial assets and financial liabilities are measured at fair value at the end of each reporting period.



This note provides information about how the Company determines fair values of various financial assets and financial liabilities:

Sr.	Financial assets/Financial	Fair value (₹) as at		Fair value	Valuation technique(s)
No.	liabilities 31/03/20		31/03/2020	hierarchy	and key input(s)
1	Foreign currency option/ forward contracts	1,53,67,30,850 (Liability) including MTM loss of ₹ 88,85,124	75,58,04,658 (Liability) net of MTM gain of ₹ 13,30,086		Mark to market values acquired from banks, with whom the Company contracts.
2	Investment in Mutual Funds	54,59,22,974	47,41,76,137	Level 1	Quoted bid prices in active market

# Note 41

#### **Taxes**

# i. Deferred Tax 2020-2021

a) Deferred tax assets/(liabilities) in relation to:

Particulars	Opening Balance	Recognised in Profit or Loss	Closing Balance
	(₹)	(₹)	(₹)
Investments (FVTPL)	(18,498)	(4,69,213)	(4,87,711)
Provision for leave encashment	2,28,633	31,292	2,59,925
Provision for doubtful debts	_	6,488	6,488
Property, plant and equipment	(18,286)	7,818	(10,468)
	1,91,849	(4,23,615)	(2,31,766)

b) Deferred tax assets/(liabilities) in relation to:

Particulars	Opening Balance	Recognised in Profit or Loss	Closing Balance (₹)
Gratuity (expense recognised in OCI as per Actuarial	1,16,481	47,173	1,63,654
Valuation)	1,16,481	47,173	1,63,654

# ii 2019-2020

a) Deferred tax assets/(liabilities) in relation to:

Particulars	Opening Balance	•	Closing Balance
	(₹)	(₹)	(₹)
Investments (FVTPL)	(33,223)	14,725	(18,498)
Provision for leave encashment	43,614	1,85,019	2,28,633
Property, plant and equipment	(39,761)	21,475	(18,286)
	(29,370)	2,21,219	1,91,849

b) Deferred tax assets/(liabilities) in relation to:

Particulars	Opening Balance	Recognised in Profit or Loss	•
	(₹)	(₹)	(₹)
Gratuity (expense recognised in OCI as per Actuarial Valuation)	_	1,16,481	1,16,481
	_	1,16,481	1,16,481

# iii. Income taxes relating to continuing operations

## Income tax recognised in profit or loss

Particulars	For year ended 31 <sup>st</sup> March, 2021	For year ended 31 <sup>st</sup> March, 2020
	₹	₹
Current tax		
In respect of the current year	3,85,00,000	2,55,30,000
Deferred tax		
In respect of the current year	4,23,615	(2,21,219)
Total income tax expense recognised in the current year relating to continuing operations	3,89,23,615	2,53,08,781

## iv. The income tax expense for the year can be reconciled to the accounting profit as follows:

	For year ended 31st March, 2021	For year ended 31st March, 2020
Profit before tax from continuing operations	15,24,37,209	9,98,98,117
Income tax expense calculated at 25.17% (2019-2020: 25.17%)	3,83,68,446	2,51,44,356
Effect of expenses that are not deductible in determining taxable profit:		
CSR Expenses	6,29,250	3,39,795
Deferred tax impact	_	(1,83,782)
Interest under Income Tax	103	922
Additional provision made during the year	(74,184)	7,490
Income tax expense recognised in profit or loss (relating to continuing operations)	3,89,23,615	2,53,08,781

#### Note 42

#### Events after reporting period

There was no significant event after the end of the reporting period which requires any adjustment or disclosure in the financial statement other than the following:

- (i) The proposed dividend of ₹ 3.75 per equity share of ₹ 1 each, recommended by Board of Directors at its meeting held on 10<sup>th</sup> May, 2021. The proposed dividend amounts to ₹ 6,87,64,166 and is subject to approval at the ensuing Annual General Meeting of the Company and hence is not recognised as a liability.
- (ii) The Company has considered the possible effects that may result from the Covid-19 pandemic on its operations. In developing the assumptions relating to possible future uncertainties in the economic conditions due to this pandemic, the Company has, upto the date of approval of the financial statements, used both internal & external sources of information.



# Vinyl Chemicals (India) Ltd.

## Note 43

These financial statements have been approved by the Board of Directors of the Company in the meeting held on 10<sup>th</sup> May, 2021.

#### Note 44

In the opinion of the Management, all assets other than Fixed Assets and Non-Current investments have a realisable value in the ordinary course of business, at least equal to the amount at which they are stated in the Balance Sheet.

#### Note 45

Previous year's figures have been regrouped wherever necessary.

As per our report of even date For and on behalf of the Board

For Khanna & Panchmia

Chartered Accountants

Firm Reg. No. 136041W

P.C. Patel

M.B. Parekh

President & Secretary

Chairman & Managing Director

**Devendra Khanna** 

Partner

Mem.No. 38987 M.S. Gayatonde Chief Financial Officer N.K. Parekh

Place : Mumbai Dated: 10<sup>th</sup> May, 2021

# CORPORATE GOVERNANCE REPORT

In compliance with Regulation 34(3) read with Schedule V of Securities Exchange Board of India (Listing Obligations and Disclosure Requirements) Regulations, 2015 (Listing Regulations), the company submits the following report:

# 1. Company's Philosophy on Code of Governance:

The Company is committed to adopting good corporate governance practices and has complied in all material respects with the requirements specified in the Listing Regulations. The Company endeavors to ensure that highest standards of ethical and responsible conduct are met.

#### 2. Board of Directors:

During the Financial Year 2020-2021, four Board Meetings were held on 15<sup>th</sup> June, 2020, 4<sup>th</sup> August, 2020, 2<sup>nd</sup> November, 2020 and 25<sup>th</sup> January, 2021 which were held through Video Conferencing.

The composition of the Board is in conformity with the provisions of the Companies Act, 2013 read with the Rules framed thereunder and Regulation 17 of the Listing Regulations. The Independent Directors constitute 50% of the Board's strength. The details of composition of the Board, category, attendance of Directors at Board Meetings and last Annual General Meeting (AGM), details of other Directorships and Committee positions as on 31st March, 2021 are given as an Annexure to this Report.

The number of equity shares of face value of ₹ 1 each of the Company held by Non-Executive Directors as on 31st March, 2021 are as follows:

Shri N.K. Parekh - 75,951; Shri R.M. Gandhi - 2,700; Smt. Y.J. Mogrelia - 300; Shri A.D.Mavinkurve - Nil and Shri A.B. Parekh - 94,583.

The familiarization programme for Independent Directors in terms of the provisions of the Listing Regulations is uploaded on the website of the Company www.vinylchemicals.com.

#### 3. Core skills/expertise/competence of the Board of Directors:

The following are the list of core skills/expertise/competencies identified by the Board of Directors as required in the context of the Company's business for it to function effectively:

- General Management and Business experience at senior level.
- Strategic thinking and governance.
- Expertise in finance, legal and regulatory matters.

The aforesaid skills are available with the Board of the Company.

#### 4. Independent Directors' Meeting:

In accordance with the provisions of Schedule IV (Code for Independence Directors) of the Companies Act, 2013 and Regulation 25(3) of Listing Regulations, a meeting of the Independent Directors of the Company was held on 22<sup>nd</sup> January, 2021.

In the opinion of the Board, the Independent Directors fulfill the conditions specified in the Listing Regulations and are Independent of the management of the Company. The company had received declarations from the Independent Directors that they meet the criteria of Independence laid down under the Companies Act, 2013 and the Listing Regulations. The draft letter of appointment/re-appointment containing the terms and conditions issued to the Independent Directors is uploaded on the Company's website www.vinylchemicals.com.



#### 5. Audit Committee:

The composition of the Committee, its power and terms of reference are in conformity with provisions of Section 177 of the Companies Act, 2013 read with the Rules framed thereunder and Regulation 18 of the Listing Regulations. The members of the Audit Committee are financially literate and have experience in financial management. All recommendations made by the Audit Committee were accepted by the Board.

During the Financial Year 2020-2021, four meetings of the Committee were held on 15<sup>th</sup> June, 2020, 4<sup>th</sup> August, 2020, 2<sup>nd</sup> November, 2020 and 25<sup>th</sup> January, 2021.

The details of the composition of the Committee and attendance of the members at the meetings are as follows:

Sr.No.	Name	Designation	Category	No. of Meetings attended
1	Shri R.M. Gandhi	Chairman	NED (I)	4
2	Smt. Y.J. Mogrelia	Member	NED (I)	4
3	Shri M.B. Parekh	Member	ED (P)	4
4	Shri A.D. Mavikurve	Member	NED (I)	3

NED (I) - Non-Executive Director, Independent

ED (P) - Non-Executive Director, Promoter

The Company Secretary is the Secretary of the Committee. The Chief Financial Officer, Internal Auditors and Statutory Auditors are also invited to attend the Meetings of the Committee.

The Chairman of the Audit Committee was present at 34<sup>th</sup> Annual General Meeting of the Company held on 16<sup>th</sup> September, 2020.

#### 6. Nomination & Remuneration Committee:

The composition of the Committee and its terms of reference are in compliance with the provisions of Section 178 of the Companies Act, 2013 and Regulation 19 & Part D of Schedule II of the Listing Regulations. The Company has formulated a Remuneration Policy for Directors, Key Managerial Personnel (KMPs) and all Senior Management Personnel and the same is available on the website of the Company www.vinylchemicals.com. The Remuneration policy of the Company is directed towards time commitment and responsibilities of the Directors, desirability of performance-based remuneration and salaries paid by comparable companies. During the Financial Year 2020-2021, one meeting of the Committee was held on 15<sup>th</sup> June, 2020, which was attended by all the members of the Committee.

The details of composition of the Committee as follows:

Sr.No.	Name	Designation	Category
1	Shri R.M. Gandhi	Chairman	NED (I)
2	Smt Y.J. Mogrelia	Member	NED (I)
3	Shri A.D. Mavinkurve	Member	NED (I)
4	Shri N.K. Parekh	Member	NED (P)

NED (I) - Non-Executive Director, Independent

ED (P) - Non-Executive Director, Promoter

Shri M.B. Parekh is the Managing Director having tenure of five years w.e.f 1<sup>st</sup> April, 2017. It is proposed to re-appoint Shri M.B. Parekh as Managing Director for a further period of five years w.e.f. 1<sup>st</sup> April, 2022, subject to the approval of the members at the forthcoming Annual General Meeting of the Company.

The Commission payable to Shri M.B. Parekh for the Financial Year 2020-2021 is ₹ 79,00,000. The Managing Director is not paid any other performance linked incentives.

Notice period for the Managing Director is as applicable to the senior employees of the Company. No severance fee is payable to the Directors on termination of employment. The Company does not have a scheme for stock options for the Directors or the employees.

The criteria for performance evaluation cover the areas relevant to the functioning of Independent Directors such as preparation, participation, conduct and effectiveness. The Board evaluation for the Financial Year 2020-2021 was completed and summary of the findings and recommendations were discussed by the Directors.

The details of the sitting fees paid for attending the Board/Committee meetings and commission payable to the Non-Executive Directors for the Financial Year ended 31st March, 2021 are as follows:

Sr. No.	Name	Sitting Fees (₹)	Commission (₹)	Total (₹)
1	Shri N.K. Parekh	99,000	3,00,000	3,99,000
2	Shiri A.B. Parekh	60,000	3,00,000	3,60,000
3	Shri R.M. Gandhi	1,38,000	3,00,000	4,38,000
4	Smt Y.J. Mogrelia	1,20,000	3,00,000	4,20,000
5	Shri A.D. Mavinkurve	1,03,500	3,00,000	4,03,500

The Non-Executive Directors did not have pecuniary relationships or transactions vis-a-vis the Company. The Company has not granted any stock options to any of its Non-Executive Directors.

In terms of the Special Resolution passed by the Members at the Annual General Meeting held on 1<sup>st</sup> September, 2016, the Company has paid commission to Non-Executive Directors at a rate not exceeding 1% per annum of the net profit of the Company computed in accordance with Section 198 of the Companies Act, 2013 as determined by the Board of Directors based on consideration of time spent in attending Board Meetings, Committee Meetings and advice given to the Company whenever approached.

## 7. Stakeholders Relationship Committee:

The composition of the Committee is in conformity with the provisions of Section 178 of the Companies Act, 2013 read with Rules framed thereunder and Regulation 20 of the Listing Regulations. During the Financial Year 2020-2021, nine meetings of the Share Transfer Committee were held and one meeting of the Stakeholders Relationship Committee was held on 22<sup>nd</sup> January, 2021, which was attended by all the members of the Committee.

The details of composition of the Committee are as follows:

Sr. No.	Name	Designation	Category
1	Shri A.D. Mavinkurve	Chairman	NED (I)
2	Shri R.M. Gandhi	Member	NED (I)
3	Shri N.K. Parekh	Member	NED (P)
4	Smt. Y.J. Mogrelia	Member	NED (I)

NED (I) - Non-Executive Director, Independent

ED (P) - Non-Executive Director, Promoter

The Committee is empowered to look into redressal of shareholders'/investors' grievance such as complaints relating to transfer/transmission of shares, non-receipt of declared dividends and non-receipt of Annual Reports.



The Secretarial Department of the Company, under the supervision of Shri P.C. Patel, President & Secretary, who is also the "Compliance Officer" as required by Securities & Exchange Board of India (SEBI)/Listing Regulations and M/s. TSR Darashaw Consultants Pvt. Ltd., Registrar & Transfer Agents, attend to all shareholders/investors grievances received directly or through SEBI, Stock Exchanges, Ministry of Corporate Affairs and Registrar of Companies, as applicable.

Barring certain cases pending with Courts, mainly relating to disputes over the title to shares in which the Company had been made a party, the Company/TSR Darashaw Consultants Pvt. Ltd. have attended to all the shareholders/investor grievances/correspondence generally within a period of 15 days from the date of receipt.

The total numbers of letters received from the shareholders were 375 of which 61 were in the nature of complaints. All the letters have been replied to and all the complaints have been solved to the satisfaction of shareholders. One request for dematerialization of shares was pending for approval as on 31st March, 2021, which was disposed off on 14th April, 2021.

As per SEBI (Prohibition of Insider Trading) Regulations, 2015, the Company has framed a Code of Conduct for Prevention of Insider Trading. All the Directors, Employees and other persons specified therein are governed by this Code. Shri P.C. Patel, President & Secretary is the Compliance Officer for the purpose of the said Code.

# 8. Corporate Social Responsibility (CSR) Committee:

The composition of the Committee is in compliance with the provisions of Section 135 of the Companies Act, 2013. During the Financial Year 2020-2021, two meetings of the Committee were held on 15<sup>th</sup> June, 2020 and 2<sup>nd</sup> November, 2020, which was attended by all the members of the Committee.

The details of composition of the Committee are as follows:

Sr. No.	Name	Designation	Category
1	Shri N. K. Parekh	Chairman	NED (P)
2	Shri R.M. Gandhi	Member	NED (I)
3	Shri M.B. Parekh	Member	ED (P)
4	Smt. Y.J. Mogrelia	Member	NED (I)

NED (I) - Non-Executive Director, Independent

NED (P) - Non-Executive Director, Promoter

ED (P) - Executive Director Promoter

The Company Secretary is the Secretary of the Committee.

Pursuant to its terms of reference, the Committee is empowered inter alia, to:

- (a) Formulate and recommend to the Board a CSR Policy indicating the activities to be undertaken by the Company.
- (b) Formulate and recommend to the Board an Annual Action Plan in pursuance of the Company's CSR Policy.
- (c) Recommend the amount of expenditure to be incurred on CSR activities.
- (d) Monitor the CSR Policy of the Company.

The composition of the CSR Committee, details of ongoing projects being undertaken by the Implementing Agency and CSR Policy of the Company are uploaded on the Company's website www.vinylchemicals.com.

# 9. General Body Meetings:

The details of location, date and time of the Annual General Meetings (AGM) held during the last three years are as follows:

Financial Year	Venue	Date & Time	Details of Special Resolution passed with requisite majority
2019-2020	Through Video Conferencing/ Other Audio visual means	16 <sup>th</sup> September, 2020 at 11:00 a.m.	Re-appointment of Shri N.K. Parekh as a Director.
2018-2019	Kamalnayan Bajaj Hall, Bajaj Bhavan, Jamnalal Bajaj Marg, Nariman Point, Mumbai 400 021.	5 <sup>th</sup> August, 2019 at 11:00 a.m.	<ul> <li>(a) Re-appointment of Shri N K Parekh as a Director.</li> <li>(b) Re-appointment of M/s. Khanna &amp; Panchmia, Chartered Accountants as Statutory Auditors for a second consecutive term of five years.</li> <li>(c) Re-appointment of Shri R M Gandhi as Independent Director for a second consecutive term of five years.</li> <li>(d) Re-appointment of Smt Y J Mogrelia as Independent Director of the Company for a second consecutive term of five years.</li> <li>(e) Re-appointment of Shri A D Mavinkurve as Independent Director of the Company for a second consecutive term of five years.</li> </ul>
2017-2018	Kamalnayan Bajaj Hall, Bajaj Bhavan, Jamnalal Bajaj Marg, Nariman Point, Mumbai 400 021.	31st August, 2018 at 11:00 a.m.	<ul> <li>(a) Re-appointment of Shri N K Parekh as a Director.</li> <li>(b) Adoption of new Articles of Association (AOA) of the Company in the place of existing AOA.</li> <li>(c) Continuation of Shri R M Gandhi as an Independent Director for the remaining period of his term.</li> </ul>

No Special Resolution was passed through postal ballot during the last three years. At the ensuing 35<sup>th</sup> AGM, no resolution is proposed to be passed through postal ballot.

## 10. Means of Communication:

The extracts of quarterly financial results of the Company are normally published in Business Standard (English) and Tarun Bharat (Marathi) newspapers. The results are also displayed on the Company's website www.vinylchemicals.com.

The Company makes timely disclosures of necessary information to the stock exchanges in terms of the Listing Regulations and other SEBI Regulations.

The Annual Report with Audited Financial Statements of the Company are available on its website www.vinylchemicals.com. The Annual Report with Audited Financial Statements of the Company are also available on the websites of the stock exchnages.

#### 11. Information for Shareholders:

Detailed information in this regard is provided in the "Information for Shareholders" section appearing in this Annual Report.

# Vinyl Chemicals (India) Ltd.

# 12. Disclosures:

During the Financial Year 2020-2021:

- There were no materially significant related party transactions which had potential conflict with the interest of the Company at large. The details of related party transactions are set out in the Notes to financial statements forming part of this Annual Report.
- The Company has complied with all requirements of the Listing Regulations as well as the Regulations/Guidelines of SEBI. Consequently, no penalties were imposed or strictures were passed against the Company by SEBI, Stock Exchanges or any other statutory authority on any matter related to capital markets during the last 3 years.
- The Company has a Vigil Mechanism and Whistle Blower Policy for Directors and employees
  to report violations of applicable laws, regulations and Code of Conduct. During the year, no
  employee was denied access to the Audit Committee of the Company.
- Details of total fees paid to the Statutory Auditors by the Company is given under Note 28 of the Financial Statements for Financial Year 2020-2021 which forms part of this Annual Report.
- The Company has complied with all applicable mandatory requirements of the Listing Regulations.
- The Company's Policy on related party transactions is uploaded on its website www.vinylchemicals.com.
- The Company has complied with all the requirements of Corporate Governance as specified in Regulation 17 to 27 and Clauses (b) to (i) of Sub Regulation (2) of Regulation 46 of the Listing Regulations.
- The Company has not made any preferential allotment or qualified institutional placement of shares.
- No complaints were received under the Sexual Harassment of women at Workplace (Prevention, Prohibition and Redressal) Act, 2013 during the Financial Year 2020-2021.
- There were no instances wherein the Board has not accepted the recommendations made by any Committee of the Board.

#### 13. Compliance of discretionary requirements under Regulation 27 of the Listing Regulations:

- (a) The Chairman of the Company is an Executive Chairman.
- (b) As the financial results are published in the newspapers and also posted on the website of the Company, the same are not being sent to the shareholders.
- (c) The company's financial statements for the Financial Year ended 31st March, 2021 does not contain any modified audit opinion.
- (d) Shri M.B. Parekh is the Chairman and Managing Director of the Company.
- (e) The Internal Auditor reports directly to the Audit Committee of the Company.

#### 14. Information relating to Directors:

Information relating to Directors seeking re-appointment as required under Regulation 36(3) of the Listing Regulations is given in the Notice of the 35<sup>th</sup> AGM.

## 15. Certificate from Practicing Company Secretary:

Certificate as required under Part C of Schedule V of Listing Regulations from M/s M. M Sheth & Company, Practicing Company Secretaries that none of the Directors on the Board of the Company have been debarred or disqualified from being appointed or continuing as Directors of companies by the SEBI/Ministry of Corporate Affairs or any such other statutory authority was received by the Company and is attached to this report.

#### 16. Declaration by the Managing Director under Schedule V(D):

Pursuant to Schedule V(D) of the Listing Regulations, I hereby declare that all Board Members and Senior Management Personnel of the Company have affirmed compliance with the Code of Conduct of Board of Directors and Senior Management for the year ended 31st March, 2021.

# **ANNEXURE**


The details of composition of the Board, category, attendance of Directors at Board Meetings, last Annual General Meeting (AGM), number of other Directorships & other Committee positions and Directorships held in other listed companies on 31st March, 2021

Identification Number (DIN)	<u>ა</u>	Category	Board Meetings	the last AGM	Directorships held in other	other co	other companies@	Listed Companies & category of Directorship
attended	attende	attende	D.		companies*	Memberships	Chairmanships	
Shri M.B. Parekh ED (P) 4		4		Yes	6	-		<ul> <li>Pidilite Industries Ltd.</li> </ul>
(DIN: 00180955)							ı	(Executive Chairman)
			_					Excel Industries Ltd.
								(Independent Director)
Shri N.K. Parekh NED (P) 4		4	L	Yes	10	-		<ul> <li>Pidilite Industries Ltd.</li> </ul>
(DIN: 00111518)							ı	(Non- Executive Director
			_					Promoter)
Shri A.B. Parekh NED(P) 4		4	L	Yes	14	-		<ul> <li>Pidilite Industries Ltd.</li> </ul>
(DIN: 00035317)			_				ı	(Whole Time Director)
Shri R.M. Gandhi NED (I) 4		4	L	Yes	2	-	1	<ul> <li>Aarti Industries Ltd.</li> </ul>
(DIN: 00029437)								(Independent Director)
								<ul> <li>Aarti Drugs Ltd.</li> </ul>
			_					(Independent Director)
Smt Y.J. Mogrelia NED (I) 4		4		Yes	ı	ı	-	ı
Shri A D Mavinkurye NED (1) 3	NED (I)	ď		Yes				
		·		)	I	I	ı	ı

Includes Directorships in Private Limited Company, Foreign Company and Section 8 Company of Companies Act 2013, if any.

Includes positions in Audit Committee and Stakeholders Relationship Committee only. **@** 

Executive Director, Promoter; NED(P) - Non Executive Director, Promoter; NED (I) - Non Executive Director, Independent. ED(P)



#### INDEPENDENT AUDITORS' CERTIFICATE ON CORPORATE GOVERNANCE

To

# The Members of Vinyl Chemicals (India) Limited

- 1. This certificate is issued in accordance with our terms of engagement with Vinyl Chemicals (India) Limited ("the Company).
- 2. We have examined the compliance of the conditions of Corporate Governance by the Company for the year ended 31<sup>st</sup> March, 2021 as stipulated in Regulations 17 to 27 and clauses (b) to (i) of Regulation 46(2) and Paragraphs C, D & E of Schedule V of the Securities Exchange Board of India (Listing Obligations and Disclosure Requirements) Regulations, 2015 (Listing Regulations).

# Management's Responsibility

3. The compliance of conditions of Corporate Governance is the responsibility of the Management.

This responsibility includes the design, implementation and maintenance on internal control and procedures to ensure the compliance with conditions of Corporate Governance stipulated in the Listing Regulations.

# **Auditor's Responsibility**

- 4. Our responsibility was limited to examining procedures and implementations thereof, adopted by the Company for ensuring compliance with the conditions of the Corporate Governance. It is neither an audit nor an expression of opinion on the Financial Statements of the Company.
- 5. We have examined the books of accounts and other relevant records and documents maintained by the Company for the purpose of providing reasonable assurance on the compliance with Corporate Governance requirements by the Company.
- 6. We have carried out the examination of relevant records of the Company in accordance with the Guidance Note on Certification of Corporate Governance issued by the Institute of Chartered Accountants of India (ICAI), the Standards on Auditing specified under Section 143(10) of the Companies Act, 2013 in so far as applicable for the purpose of this Certificate and as per Guidance Note on Reports of Certificates for Special Purposes issued by the ICAI which requires that we comply with the ethical requirements of the Code of Ethics issued by the ICAI.
- 7. We have complied with the relevant applicable requirements of the Standard on Quality Control (SQC) 1, Quality Control for Firms that Perform Audits and Reviews of Historical Financial Information and other Assurance and Related Services Engagements.

# **Opinion**

- 8. Based on our examination of the relevant records and according to the information and explanations provided to us and the representation provided by the Management, we certify that the Company has complied with the conditions of Corporate Governance as stipulated in Regulations 17 to 27, Clauses (b) to (i) of Regulation 46(2) and paragraphs C, D and E of Schedule V of the Listing Regulations for the Financial Year ended 31st March, 2021.
- 9. We further state that such compliance is neither an assurance to the future viability of the Company nor of the efficiency or effectiveness with which management has conducted the affairs of the Company.

For Khanna & Panchmia Chartered Accountants Firm Regn. No. 136041W

Devendra Khanna

Partner

Membership No. 038987

Place : Mumbai

Date : 10<sup>th</sup> May, 2021

UDIN No.: 21038987AAAAFK2428

#### CERTIFICATE OF NON-DISQUALIFICATION OF DIRECTORS

[Pursuant to Regulation 34(3) and Schedule V Para C clause (10)(i) of the SEBI (Listing Obligations and Disclosure Requirements) Regulations, 2015]

To,

The Members of Vinyl Chemicals (India) Limited

Regent Chambers, 7th floor,

208, Nariman Point, Mumbai – 400021.

I have examined the relevant registers, records, forms, returns and disclosures received from the Directors of **Vinyl Chemicals (India) Limited** having CIN:L24100MH1986PLC039837 and having registered office at Regent Chambers, 7<sup>th</sup>Floor, 208, Nariman Point, Mumbai – 400021, Maharashtra, India (hereinafter referred to as 'the Company'), produced before me by the Company for the purpose of issuing this Certificate, in accordance with Regulation 34(3) read with Schedule V Para-C, Sub clause 10(i) of the Securities Exchange Board of India (Listing Obligations and Disclosure Requirements) Regulations, 2015.

I have conducted online verification of records, as facilitated by the Company, due to Covid-19 pandemic and subsequent lockdown situation for the purpose of issuing this Certificate.

In my opinion and to the best of my information and according to the verifications (including Directors Identification Number (DIN) status at the portal www.mca.gov.in) as considered necessary and explanations furnished to me by the Company and its officers, I hereby certify that none of the Directors on the Board of the Company as stated below for the Financial Year ending on 31st March, 2021 have been debarred or disqualified from being appointed or continuing as Directors of companies by the Securities and Exchange Board of India, Ministry of Corporate Affairs or any such other Statutory Authority.

Sr. No.	Name of Director	DIN	Original Date of appointment in the Company
1	Madhukar Balvantray Parekh	00180955	15/05/1986
2	Narendrakumar Kalyanji Parekh	00111518	15/05/1986
3	Ramdas Maneklal Gandhi	00029437	02/08/1988
4	Yasmin Jehangir Mogrelia	00112002	09/06/1998
5	Arun Dattatraya Mavinkurve	00631566	27/01/2009
6	Ajay Balvantray Parekh	00035317	28/01/2020

Ensuring the eligibility for the appointment/continuity of every Director on the Board is the responsibility of the management of the Company. My responsibility is to express an opinion on these based on my verification. This certificate is neither an assurance as to the future viability of the Company nor of the efficiency or effectiveness with which the management has conducted the affairs of the Company.

FOR M. M. SHETH & CO. (Company Secretaries)

M. M. SHETH (Prop)

FCS No. 1455, CP No. 729 PR No.: 1000/2020

Place: Mumbai Date: 10<sup>th</sup> May, 2021

UDIN: F001455C000269426



# INFORMATION FOR SHAREHOLDERS

## 1. Annual General Meeting:

**Day, Date & Time**: Thursday, 12<sup>th</sup> August, 2021 at 12.00 noon

Venue : Through Video Conferencing/Other Audio Visual Means, as permitted under

Circulars issued by the Ministry of Corporate Affairs.

2. Financial Year : 1st April, 2020 to 31st March, 2021

3. Book Closure Date: 6th August, 2021 to 12th August, 2021(both days inclusive)

(for shares held in physical form)

# 4. Dividend Payment:

Dividend @ ₹ 3.75 per equity shares of ₹ 1 each amounting to ₹ 687.64 lacs will be paid to the eligible shareholders on or after 18<sup>th</sup> August, 2021, subject to the approval of the shareholders at the 35<sup>th</sup> Annual General Meeting.

# 5. Listing of shares on Stock Exchanges:

The equity shares of the Company are listed on BSE Ltd. (BSE) and National Stock Exchange of India Ltd. (NSE). The Annual Listing fees for the Financial Year 2020-2021 has been paid to BSE & NSE.

#### 6. Stock Codes:

Name of the Stock Exchange	Stock Code
BSE	524129
NSE	VINYLINDIA

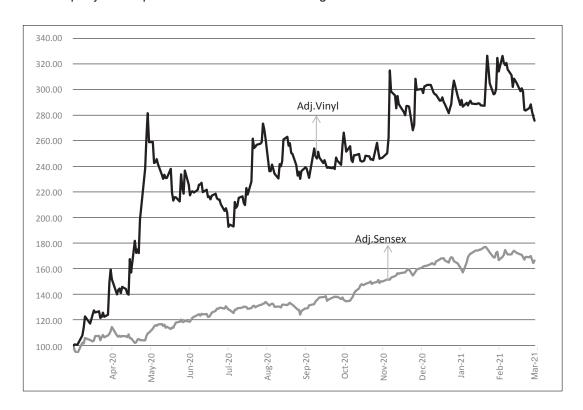
# 7. Market Price Data:

During the Financial Year 2020-2021, the share prices for one equity share of face value of ₹ 1 each of the Company at BSE and NSE were as under:

Month & Year	nth & Year BSE		NSE	
	High (₹)	Low (₹)	High (₹)	Low(₹)
April, 2020	69.45	40.90	69.90	39.30
May, 2020	119.80	55.60	119.80	56.60
June, 2020	114.60	87.70	114.00	88.10
July, 2020	98.00	77.15	97.50	78.70
August, 2020	117.85	78.10	117.80	77.60
September, 2020	114.40	89.00	114.40	93.00
October, 2020	113.00	94.65	113.40	94.00
November, 2020	111.50	95.05	111.35	100.00
December, 2020	144.00	102.00	132.45	102.65
January, 2021	131.50	116.60	131.25	116.50
February, 2021	143.00	118.35	143.10	118.70
March, 2021	141.55	111.25	141.45	114.05

#### 8. Stock Performance:

During the Financial Year 2020-2021, the performance of the equity share of face value of ₹ 1 each of the Company in comparison to the BSE Sensex is given in the chart below:



## 9. Registrar and Transfer Agents:

TSR Darashaw Consultants Pvt. Ltd.

Unit: Vinyl Chemicals (India) Ltd.,

C-101, 1st Floor, 247 Park,

Lal Bahadur Shastri Marg, Vikhroli (West),

Mumbai 400 083 Tel: (022) 66568484 Fax: (022) 66568494

E-mail: csg-unit@tsrdarashaw.com Website: www.tsrdarashaw.com

# 10. Share Transfer System:

The Company has delegated the authority to approve shares received for transfer in physical form to TSR Darashaw Consultants Pvt. Ltd. the R &T Agents and Share Transfer Committee comprising of the following Directors viz. Sarva Shri N.K. Parekh, R.M. Gandhi, A.D. Mavinkurve and M.B. Parekh.

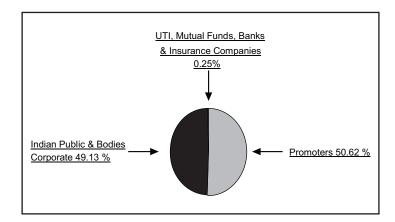
Presently the share transfer documents are processed and the share certificates, duly transferred, are returned generally within a period of 15 days from the date of receipt, subject to the documents being valid and complete in all respects.



# 11. Distribution of Shareholding as on 31st March, 2021:

No. of Equity Shares held	No. of Folios	%	No. of Shares	%
Upto 5,000	28,255	99.42	67,75,177	36.95
5,001 – 10,000	96	0.34	7,00,334	3.82
10,001 – 20,000	30	0.11	4,39,543	2.40
20,001 – 30,000	15	0.05	3,63,758	1.98
30,001 – 40,000	7	0.02	2,45,459	1.34
40,001 – 50,000	6	0.02	2,68,373	1.46
50,001 – 1,00,000	5	0.02	3,35,696	1.83
1,00,001 and above	6	0.02	92,08,771	50.22
Total	28,420	100.00	1,83,37,111	100.00
No. of shareholders and shares in physical form	4,527	15.93	7,62,609	4.16
No. of beneficial owners and shares in electronic form	23,893	84.07	1,75,74,502	95.84
Total	28,420	100.00	1,83,37,111	100.00

# 12. Shareholding Pattern as on 31st March, 2021:



# 13. Dematerialisation of shares & liquidity:

As on 31st March, 2021, 1,75,74,502 (95.84%) equity shares of the Company were held in dematerialised form with National Securities Depository Ltd. (NSDL) and Central Depository Services (India) Ltd. (CDSL). The Company's equity shares are required to be compulsorily traded in dematerialised form. The shares are available for dematerialisation under ISIN INE250B01029. Request for dematerialisation of shares are processed and generally confirmed within a period of 15 days of receipt, subject to the documents being valid and complete in all respects.

# 14. Employee Stock Option Scheme:

The Company does not have any Employees Stock Options Scheme.

# 15. Outstanding GDRs/ADRs/Warrants/Convertible Instruments:

The Company has no outstanding GDRs/ADRs/Warrants or any Convertible instruments.

# 16. Commodity Price Risk/ Foreign Exchange Risk/ Hedging Activities:

The Company does not have exposure in the commodities market. The Company enters into currency hedging contracts by way of forward cover or zero cost options for import of VAM to overcome the risk of adverse exchange fluctuations.

#### 17. Plant Locations: Nil

# 18. Address for Correspondence:

Registered Office:

Regent Chambers, 7th Floor, Jamnalal Bajaj Marg,

208, Nariman Point, Mumbai 400 021.

Tel: (022) 22822708; Fax: (022) 22043969

E-mail: cs.vinylchemicals@pidilite.com; Website: www.vinylchemicals.com

# 19. Credit Rating:

The Company has obtained credit rating from India Ratings and Research Private Limited which has affirmed long term issuer rating at 'IND A+'. There was no revision in the ratings during the year.

# 20. Corporate Secretarial/Investors' Assistance Department:

The Company's Secretarial Department headed by Shri P.C.Patel, President & Secretary is situated at the Registered Office of the Company as mentioned above. Investors may contact Shri P.C. Patel or Shri K.S. Krishnan, Additional Secretary at the Registered Office of the Company for any assistance they may need.

## 21. Disclosure under Regulation 39 read Schedule VI of the Listing Regulations:

Details of equity shares lying in Unclaimed Suspense Account of the Company as on 31st March, 2021 are as under:

Particulars	No. of Records	No. of Equity Shares
No. of shareholders & outstanding shares at the beginning of the year	137	23,701
No. of requests received from shareholders for transfer of shares during the year	0	0
No. of shareholders & shares transferred to shareholders during the year	0	0
No. of Records & shares transferred to IEPF Authority during the year	137	23,701
No. of shareholders & outstanding shares at the end of the year	0	0

## 22. Transfer of Shares to Investor Education and Protection Fund Authority:

Pursuant to the applicable provisions of the Companies Act, 2013 read with the Investor Education and Protection Fund Authority (Accounting, Audit, Transfer and Refund) Rules, 2016 (the Rules), all unpaid or unclaimed dividends and shares in respect of which dividends are unpaid or unclaimed by the shareholders for seven consecutive years or more have been transferred by the Company to the Investor Education and Protection Fund (IEPF) Authority. However, this requirement is not applicable to shares in respect of which there is an order of any Court, Tribunal or Statutory Authority restraining transfer of shares.



# Vinyl Chemicals (India) Ltd.

During the Financial Year 2020-2021, the Company has sent notices to the concerned shareholders and also published advertisement in newspapers seeking necessary action from the said shareholders in this regard. Subsequently, the Company has transferred unpaid/unclaimed dividends of ₹ 7,59,917 and corresponding 53,638 shares pertaining to the Financial Year 2012-2013 to the IEPF Authority. The Company has uploaded the above details on its website www.vinylchemicals.com and also on website of IEPF Authority www.iepf.gov.in. The voting rights on the shares transferred to the IEPF Authority shall remain frozen till the rightful owner claims the shares from the IEPF Authority.

Shareholders whose unpaid/unclaimed dividends and shares have been transferred to IEPF are required to claim the same from the IEPF Authority by submitting an online application in the prescribed Form No. IEPF-5, which is available on the MCA website www.iepf.gov.in. The Company has appointed Shri P.C. Patel, President & Secretary, as the nodal Officer in this regard.